

# EAST ZORRA-TAVISTOCK POLICE SERVICES BOARD

# **Agenda**



for the Meeting to be held on Wednesday September 20, 2023 at the Innerkip Community Centre, Innerkip, Ontario, at 1:15 p.m.

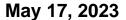
- 1. Call to Order
- 2. Approve Agenda
- 3. Disclosure of Pecuniary Interest
- 4. Confirm Minutes of Previous Meeting
- 5. Correspondence:
- 6. Delegations & Appointments:
- 7. Reports:
  - a. May 2023 Police Reports
  - b. June 2023 Police Reports
  - c. July 2023 Police Reports
  - d. August 2023 Police Reports
  - e. Verbal Reports from Meetings/Conferences/Seminars etc.
  - 8. Other Business:
  - 9. Adjourn

Page 2 #4



# EAST ZORRA - TAVISTOCK POLICE SERVICES BOARD

# MINUTES of the Meeting held





The Police Services Board met at the Innerkip Community Centre at 1:15 p.m. on Wednesday May 17, 2023.

Present: Robert Rudy

Liam McCreery Matthew Gillespie

Tony Hymers, Detachment Commander (Oxford OPP)

Will Jaques, Secretary

Regrets: N/A

Confirm Agenda Moved by: Liam McCreery

Seconded by: Matthew Gillespie

Resolved that the Board approves the agenda for the May 17, 2023 meeting, as printed and circulated.

**CARRIED** 

Pecuniary Interest None declared.

Confirm Minutes Moved by: Liam McCreery

Seconded by: Matthew Gillespie

Resolved that the Board approves the minutes of the March 15, 2023 meeting, as printed and circulated.

**CARRIED** 

### **Correspondence**

OAPSB Zone 4 - February 22, 2023 Meeting Minutes

Delegations & Appointments

None.

### Reports

### **OPP Policing Reports**

- March 2023 Police Reports
- April 2023 Police Reports
  - Oxford OPP Detachment Commander Tony Hymers presented the March and April, 2023, policing reports to the Board.
  - Tony Hymers advised that Oxford OPP personnel are available to present a 'fraud' related seminar to the community, especially targeted to the senior population.
- Verbal Reports from Meetings/Conferences/Seminars etc.
  - Robert Rudy commented on his attendance at the Oxford County OPP PSB Chairs meeting, held May 2, 2023.
  - Robert Rudy commented on his attendance at the OAPSB Zone 4 meeting, held May 3, 2023.
  - Robert Rudy advised that he will be attending the OAPSB Annual Conference, being held May 29-31, 2023.

### **Other Business**

| Adjourn                | Moved by: Liam McCreery<br>Seconded by: Matthew Gillespie<br>Resolved that the Board does now adjourn at 1:52 p.m. |
|------------------------|--|
|                        | CARRIED  |
|                        |  |
|                        |  |
| Will Jaques, Secretary | Robert Rudy, Chairperson   |



# **Oxford Detachment**



# **East Zorra-Tavistock**

# **Police Services Board Report**





# Page 5 Police Services Board Report for East-Zorra Tavistock

2023/May

| Public Complaints |   |  |  |  |  |  |  |
|-------------------|---|--|--|--|--|--|--|
| Policy            | 0 |  |  |  |  |  |  |
| Service           | 0 |  |  |  |  |  |  |
| Conduct           | 0 |  |  |  |  |  |  |

Date information collected from Professional Standards Bureau Commander Reports: 2023-06-12 Data Source

Ontario Provincial Police, Professional Standards Bureau Commander Reports

- Includes all public policy, service and conduct complaints submitted to the Office of the Independent Police Review Director (OIPRD)

### Secondary Employment

| Daily Activity Reporting Patrol Hours |          |  |  |  |  |  |  |
|---------------------------------------|----------|--|--|--|--|--|--|
| Total Hours                           | 2023/May |  |  |  |  |  |  |
| Number of Cruiser Patrol Hours        | 268.00   |  |  |  |  |  |  |
| Number of Motorcycle Patrol Hours     | 0.00     |  |  |  |  |  |  |
| Number of Marine Patrol Hours         | 0.00     |  |  |  |  |  |  |
| Number of ATV Patrol Hours            | 0.00     |  |  |  |  |  |  |
| Number of Snowmobile Patrol Hours     | 0.00     |  |  |  |  |  |  |
| Number of Bicycle Patrol Hours        | 0.00     |  |  |  |  |  |  |
| Number of Foot Patrol Hours           | 9.50     |  |  |  |  |  |  |
| Number of School Patrol Hours         | 0.00     |  |  |  |  |  |  |

Data source (Daily Activity Reporting System) date: 2023/06/12

### **Staffing Updates**

| Detachment Initia                           | atives  |
|---|---|
| Number of Targeted<br>Media Releases:       | Collision Claims Lives of two Drivers. Deceased are an OPP Officer and a School Bus Driver - May 29, 2023 |
| Crime and Traffic<br>Campaigns/Initiatives: | Canada Road Safety Week Tues May 16, 2023 - Mon May 22, 2023  |

Detachment: 6S - OXFORD Location code(s): 6S00 - OXFORD

Area code(s): 6204 - East Zorra Tavistock (old association)

Report Generated by: Mckinnon, Miriam

### Police Services Board Report for 'East-Zorra Tavistock' Motor Vehicle Collisions Records Management System

May 2023

| Motor Vehicle Collisio | ns by Typ | е    |          |      |           | -        |           |                         |
|------------------------|-----------|------|----------|------|-----------|----------|-----------|-------------------------|
| Incidents              |           | Ma   | ıy       | Y    | ear to Da | ite May  |           | 4 3                     |
|                        | 2022      | 2023 | % Change | 2022 | 2023      | % Change | Incidents | 2                       |
| Fatal                  | 0         | 0    | N/C      | 0    | 0         | N/C      | Ī         | 1                       |
| Personal Injury        | 1         | 2    | 100.0%   | 3    | 4         | 33.3%    |           |                         |
| Property Damage        | 2         | 4    | 100.0%   | 27   | 36        | 33.3%    |           | Fatal Personal Property |
| Total                  | 3         | 6    | 100.0%   | 30   | 40        | 33.3%    |           | Injury Damage           |
|                        |           |      |          |      |           |          |           | ■ 2022 ■ 2023           |
|                        |           |      |          |      |           |          |           |                         |

Data contained within this report is dynamic in nature and numbers will change over time as the Ontario Provincial Police continue to investigate and solve crime.

#### **Data Utilized**

Niche RMS All Offence Level Business Intelligence Cube

**Detachment:** 6S - OXFORD **Area:** East-Zorra Tavistock

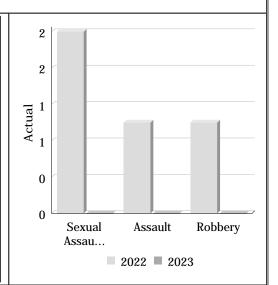
**Data source date:** 2023/06/16

### Police Services Board Report for East Zorra Tavistock Records Management System

May - 2023

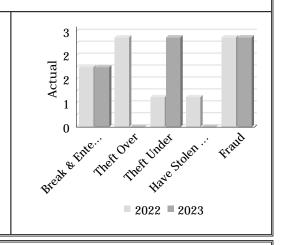
# Violent Crime

| violent Crime                    |      |      |         |                    |      |         |  |  |
|----------------------------------|------|------|---------|--------------------|------|---------|--|--|
| Actual                           | May  |      |         | Year to Date - May |      |         |  |  |
|                                  | 2022 | 2023 | %       | 2022               | 2023 | %       |  |  |
|                                  |      |      | Change  |                    |      | Change  |  |  |
| Murder                           | 0    | 0    |         | 0                  | 0    |         |  |  |
| Other Offences Causing<br>Death  | 0    | 0    |         | 0                  | 0    |         |  |  |
| Attempted Murder                 | 0    | 0    | -       | 0                  | 0    |         |  |  |
| Sexual Assault                   | 2    | 0    | -100.0% | 2                  | 1    | -50.0%  |  |  |
| Assault                          | 1    | 0    | -100.0% | 4                  | 6    | 50.0%   |  |  |
| Abduction                        | 0    | 0    |         | 0                  | 0    |         |  |  |
| Robbery                          | 1    | 0    | -100.0% | 1                  | 0    | -100.0% |  |  |
| Other Crimes Against a<br>Person | 0    | 0    |         | 1                  | 2    | 100.0%  |  |  |
| Total                            | 4    | 0    | -100.0% | 8                  | 9    | 12.5%   |  |  |



### **Property Crime**

| Actual            |      | Mag  | У       | Year to Date - May |      |         |  |
|-------------------|------|------|---------|--------------------|------|---------|--|
|                   | 2022 | 2023 | %       | 2022               | 2023 | %       |  |
|                   |      |      | Change  |                    |      | Change  |  |
| Arson             | 0    | 0    |         | 0                  | 0    |         |  |
| Break & Enter     | 2    | 2    | 0.0%    | 4                  | 3    | -25.0%  |  |
| Theft Over        | 3    | 0    | -100.0% | 4                  | 6    | 50.0%   |  |
| Theft Under       | 1    | 3    | 200.0%  | 11                 | 9    | -18.2%  |  |
| Have Stolen Goods | 1    | 0    | -100.0% | 1                  | 0    | -100.0% |  |
| Fraud             | 3    | 3    | 0.0%    | 10                 | 8    | -20.0%  |  |
| Mischief          | 0    | 0    |         | 5                  | 5    | 0.0%    |  |
| Total             | 10   | 8    | -20.0%  | 35                 | 31   | -11.4%  |  |



## Drug Crime

| Actual                        |             | Мау | 7      | Year to Date - May |      |        |  |
|-------------------------------|-------------|-----|--------|--------------------|------|--------|--|
|                               | 2022 2023 % |     |        | 2022               | 2023 | %      |  |
|                               |             |     | Change |                    |      | Change |  |
| Possession                    | 0           | 0   |        | 0                  | 0    |        |  |
| Trafficking                   | 0           | 0   |        | 0                  | 0    | -      |  |
| Importation and<br>Production | 0           | 0   |        | 0                  | 0    |        |  |
| Total                         | 0           | 0   |        | 0                  | 0    |        |  |



Detachment: 6S - OXFORD Location code(s): 6S00 - OXFORD Area code(s): 6204 - East Zorra Tavistock

Data source date: Report Generated by: 2023/06/03 Mckinnon, Miriam

### Police Services Board Report for East Zorra Tavistock Records Management System May - 2023

| Clearance Rate                      |       |       |            |                    |       |            |  |  |  |
|-------------------------------------|-------|-------|------------|--------------------|-------|------------|--|--|--|
| Clearance Rate                      |       | May   |            | Year to Date - May |       |            |  |  |  |
|                                     | 2022  | 2023  | Difference | 2022               | 2023  | Difference |  |  |  |
| Violent Crime                       | 75.0% |       |            | 62.5%              | 77.8% | 15.3%      |  |  |  |
| Property Crime                      | 0.0%  | 0.0%  | 0.0%       | 2.9%               | 6.4%  | 3.6%       |  |  |  |
| Drug Crime                          |       |       |            |                    |       |            |  |  |  |
| Total (Violent,<br>Property & Drug) | 21.4% | 11.1% | -10.3%     | 17.8%              | 26.2% | 8.4%       |  |  |  |

Data contained within this report is dynamic in nature and numbers will change over time as the Ontario Provincial Police continue to investigate and solve crime.

Data Utilized

- Major Crimes
- Niche RMS All Offence Level Business Intelligence Cube

Detachment: 6S - OXFORD Location code(s): 6S00 - OXFORD Area code(s): 6204 - East Zorra Tavistock

Data source date: Report Generated by: 2023/06/03 Mckinnon, Miriam

# Police Services Board Report for Criminal and Provincial Offenses

# **EAST ZORRA TAVISTOCK**

# **MAY 2023**

| Provincial Offence Notices  |               |                    |  |  |  |  |  |  |  |
|---|---------------|--------------------|--|--|--|--|--|--|--|
| Charge  | Monthly Total | Total Year to Date |  |  |  |  |  |  |  |
| Impaired  | 4             | 7                  |  |  |  |  |  |  |  |
| Speeding  | 92            | 194                |  |  |  |  |  |  |  |
| <b>Distracted Driving</b> (Handheld device, Careless driving, etc.)                       | 4             | 4                  |  |  |  |  |  |  |  |
| Seatbelt  | 3             | 4                  |  |  |  |  |  |  |  |
| Criminal Code Traffic (excluding Impaired)  | 1             | 1                  |  |  |  |  |  |  |  |
| Criminal Code Non-Traffic   | 2             | 8                  |  |  |  |  |  |  |  |
| <b>Moving Violations</b> (Fail to Stop, Disobey Sign, Fail to Yield, Improper Turn, etc.) | 1             | 8                  |  |  |  |  |  |  |  |
| Non-Moving Violations (Licence plate, Insurance, etc.)                                    | 6             | 21                 |  |  |  |  |  |  |  |
| Other Provincial Offence Statutes (Cannabis, Liquor, Trespass, etc.)                      | 2             | 3                  |  |  |  |  |  |  |  |
| CMV (Half load, etc.)   | 0             | 1                  |  |  |  |  |  |  |  |
| Total (does not include warnings or bylaw)  | 115           | 284                |  |  |  |  |  |  |  |
|   |               |                    |  |  |  |  |  |  |  |
| Bylaw Tickets (Parking, Noise, etc.)  | 0             | 0                  |  |  |  |  |  |  |  |
| Warnings  | 25            | 54                 |  |  |  |  |  |  |  |



## Calls For Service (CFS) Billing Summary Report

#### East Zorra Tavistock May - 2023

| Billing Categories  |     |                 | 2023             |                                | 2022 |                 |                  |                                |
|---|-----|-----------------|------------------|--------------------------------|------|-----------------|------------------|--------------------------------|
| (Billing categories below do not match traditional crime groupings) | May | Year to<br>Date | Time<br>Standard | Year To Date<br>Weighted Hours | May  | Year to<br>Date | Time<br>Standard | Year To Date<br>Weighted Hours |
| Violent Criminal Code   | 0   | 9               | 15.8             | 142.2                          | 4    | 8               | 15.8             | 126.4                          |
| Property Crime Violations   | 9   | 31              | 6.4              | 198.4                          | 13   | 40              | 6.4              | 256.0                          |
| Other Criminal Code Violations (Excluding traffic)                  | 2   | 9               | 7.5              | 67.5                           | 0    | 3               | 7.5              | 22.5                           |
| Statutes & Acts   | 3   | 20              | 3.4              | 68.0                           | 2    | 18              | 3.4              | 61.2                           |
| Operational   | 37  | 120             | 3.8              | 456.0                          | 48   | 152             | 3.8              | 577.6                          |
| Operational2  | 5   | 35              | 1.4              | 49.0                           | 6    | 21              | 1.4              | 29.4                           |
| Traffic   | 3   | 38              | 3.7              | 140.6                          | 6    | 41              | 3.7              | 151.7                          |
| Total   | 59  | 262             |                  | 1,121.7                        | 79   | 283             |                  | 1,224.8                        |

#### Note to Detachment Commanders:

- The content of each report is to be shared by the Detachment Commander <u>only</u> with the municipality for which it was generated. The municipality may treat this as a public document and distribute it as they wish.
- All data is sourced from the Niche RMS application. Included are 'reported' occurrences (actuals and unfounded occurrences) for 'billable' occurrences ONLY. Data is refreshed on a weekly basis.
- The Traffic category includes motor vehicle collision (MVC) occurrences entered into Niche (UCR code 8521). MVCs are NOT sourced from the eCRS application for this report.
- Only the primary violation is counted within an occurrence.
- Time standards displayed are for the 2023 billing period.

#### **Note to Municipalities:**

- Data contained within this report is dynamic in nature and numbers will change over time as the Ontario Provincial Police continues to investigate and solve crime.
- This report is NOT to be used for crime trend analysis as not all occurrences are included.
- Data groupings within this report do not match traditional crime groupings seen in other public reports such as the OPP Police Services Board reports or Statistics Canada reporting.



Coordinator: O.P.P. Constable Patti Cote W.P.S. S/Pc Shaylyn Jackson

E-mail: oxfordcs@execulink.com

Web site: http://www.oxfordcrimestoppers.com

To: Board of Directors, Crime Stoppers of Oxford Inc.

Inspector Tony Hymers, Oxford OPP Cc: Staff Sgt Jen Ormsby, Oxford OPP Det/Sgt. Mike Haegens, Woodstock PS

## **Monthly Statistics for May 2023**

- 32 Total Calls received this month.
- 16 Woodstock PS tips
- 13 OPP tips
- 1 Assigned/out to other Crime Stoppers programs or Agency
- 2 Not Assigned

### STATS FOR OPP: TIPS RECEIVED PER ZONE

8 for Tillsonburg

0 for Ingersoll

1 for Zorra

2 for Norwich

1 for South-West Oxford

1 for East Zorra-Tavistock

0 for Blandford-Blenheim

# **Meetings/Events Attended This Month**

Presentation for WPS Citizens Academy - May 4th Monthly meeting – May 9th Woodstock Victoria Day Parade – May 22 nd at 10 a.m. - Mandatory Meeting for Parade May 15th at 5:30 p.m. at Community Complex



### **Awareness**

### **Media Relations:**

• Patti and Shaylyn prepare media releases and social media posts for Woodstock City and Oxford OPP which are picked up by local media outlets

**Fundraising:** Art at the Inn

Crime Stoppers of Oxford Golf Tournament June 15th in Ingersoll

## **Promotions:**

# **Upcoming Events**

OACS Conference – June 2<sup>nd</sup> – Guelph Golf Tournament – June 15<sup>th</sup> - Ingersoll



Co-coordinator: OPP Cst. Patti Cote, WPS S/Pc Shaylyn Jackson

Chairperson: Mr. Glen Blair

# **Statistics**

|                             | This Month    | YTD   | SI (1991)    |
|-----------------------------|---------------|-------|--------------|
| Tips Received               | 32            | 112   | 11488        |
| Arrests                     | 0             | 1     | 2051         |
| WPS Arrests                 | 0             | 1     | n/a          |
| OPP Arrests                 | 0             | 0     | n/a          |
| Other Arrests (Immigration) | 0             | 0     | 0            |
| Web Tips                    | 18            | 75    | 1913(2006)   |
| In-House                    | 6             | 17    | 1670(2004)   |
| Call Centre                 | 9             | 33    | 2463(2004)   |
| E-Transfer                  |               |       | 1352 (2004)  |
| Total Cleared               | Cases Cleared | Q     | 1.442        |
| Total Cleared               | 7             | 8     | 1,442        |
| Total Charges Laid          | 0             | 2     | 2,834        |
| WPS Charges                 | 0             | 2     | n/a          |
| OPP Charges                 | 0             | 0     | n/a          |
| Rewards Approved            | 0             | 0     | 1499         |
| Property Recovered          | 0             | 0     | \$2,308,805  |
| Narcotics recovered         | 0             | 0     | \$8,736,659  |
|                             |               | Total | \$11,045,464 |
|                             |               |       |              |
|                             |               |       |              |

Respectfully Submitted by
Patti Cote, Shaylyn Jackson
Police Co-coordinator
Crime Stoppers of Oxford
Oxford County O.P.P./Woodstock Police Service

Page 14 #7.b



# **Oxford Detachment**



# **East Zorra-Tavistock**

# **Police Services Board Report**





# Police Services Board Report for East-Zorra Tavistock 2023/Jun

| Public Complaints |   |  |  |  |  |  |
|-------------------|---|--|--|--|--|--|
| Policy            | 0 |  |  |  |  |  |
| Service           | 0 |  |  |  |  |  |
| Conduct           | 0 |  |  |  |  |  |

Date information collected from Professional Standards Bureau Commander Reports: 2023-07-11 Data Source

Ontario Provincial Police, Professional Standards Bureau Commander Reports

- Includes all public policy, service and conduct complaints submitted to the Office of the Independent Police Review Director (OIPRD)

## Secondary Employment

| Daily Activity Reporting Patrol Hours |          |  |  |  |  |  |
|---------------------------------------|----------|--|--|--|--|--|
| Total Hours                           | 2023/Jun |  |  |  |  |  |
| Number of Cruiser Patrol Hours        | 237.75   |  |  |  |  |  |
| Number of Motorcycle Patrol Hours     | 1.50     |  |  |  |  |  |
| Number of Marine Patrol Hours         | 0.00     |  |  |  |  |  |
| Number of ATV Patrol Hours            | 0.00     |  |  |  |  |  |
| Number of Snowmobile Patrol Hours     | 0.00     |  |  |  |  |  |
| Number of Bicycle Patrol Hours        | 0.00     |  |  |  |  |  |
| Number of Foot Patrol Hours           | 13.50    |  |  |  |  |  |
| Number of School Patrol Hours         | 0.00     |  |  |  |  |  |

Data source (Daily Activity Reporting System) date: 2023/07/01

| Staffing Updates |  |
|------------------|--|
| Transfers:       | New administrative clerk on three month contract |

| Detachment Initiatives                      |   |  |  |  |  |  |
|---|---|--|--|--|--|--|
|   | Members of the Oxford detachment of the Ontario Provincial Police (OPP) responded to 3120 occurrences between June 1, 2023, and June 30, 2023 |  |  |  |  |  |
| Crime and Traffic<br>Campaigns/Initiatives: | Canada Day Week Sat Jun 24, 2023 - Sun Jul 02, 2023   |  |  |  |  |  |

Detachment: 6S - OXFORD Location code(s): 6S00 - OXFORD

Area code(s): 6204 - East Zorra Tavistock (old association)

Report Generated by: Mckinnon, Miriam

### Police Services Board Report for 'East-Zorra Tavistock' Motor Vehicle Collisions Records Management System

June 2023

| Motor Vehicle Collisio | ns by Typ | е    |          |      |           |          |                           |          |
|------------------------|-----------|------|----------|------|-----------|----------|---------------------------|----------|
| Incidents              |           | Jur  | ne l     | V    | ear to Da | te lune  | 10                        |          |
| Incidents              | 2022      | 2023 | % Change | 2022 | 2023      | % Change | Incidents                 |          |
| Fatal                  | 0         | 0    |          | 0    | 0         | N/C      |                           |          |
| Personal Injury        | 0         | 0    | N/C      | 3    | 4         | 33.3%    | 6 2                       | <u> </u> |
| Property Damage        | 10        | 6    | -40.0%   | 37   | 44        | 18.9%    | 6 Fatal Personal Property |          |
| Total                  | 10        | 6    | -40.0%   | 40   | 48        | 20.0%    |                           |          |
|                        |           |      |          |      |           |          | ■ 2022 ■ 2023             |          |
|                        |           |      |          |      |           |          |                           |          |
|                        |           |      |          |      |           |          |                           |          |

Data contained within this report is dynamic in nature and numbers will change over time as the Ontario Provincial Police continue to investigate and solve crime.

#### **Data Utilized**

Niche RMS All Offence Level Business Intelligence Cube

**Detachment:** 6S - OXFORD **Area:** East-Zorra Tavistock

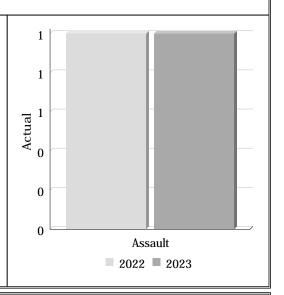
**Data source date:** 2023/07/04

### Police Services Board Report for East-Zorra Tavistock Records Management System

June - 2023

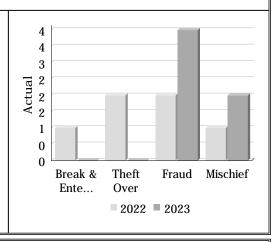
### Violent Crime

| Violent Crime                    |      |      |        |                     |      |         |  |
|----------------------------------|------|------|--------|---------------------|------|---------|--|
| Actual                           | June |      |        | Year to Date - June |      |         |  |
|                                  | 2022 | 2023 | %      | 2022                | 2023 | %       |  |
|                                  |      |      | Change |                     |      | Change  |  |
| Murder                           | 0    | 0    |        | 0                   | 0    |         |  |
| Other Offences Causing<br>Death  | 0    | 0    | -      | 0                   | 0    | -       |  |
| Attempted Murder                 | 0    | 0    |        | 0                   | 0    |         |  |
| Sexual Assault                   | 0    | 0    |        | 2                   | 1    | -50.0%  |  |
| Assault                          | 1    | 1    | 0.0%   | 5                   | 7    | 40.0%   |  |
| Abduction                        | 0    | 0    |        | 0                   | 0    |         |  |
| Robbery                          | 0    | 0    |        | 1                   | 0    | -100.0% |  |
| Other Crimes Against a<br>Person | 0    | 0    |        | 1                   | 3    | 200.0%  |  |
| Total                            | 1    | 1    | 0.0%   | 9                   | 11   | 22.2%   |  |



### **Property Crime**

| Actual            | June |      |         | Year to Date - June |      |         |  |
|-------------------|------|------|---------|---------------------|------|---------|--|
|                   | 2022 | 2023 | %       | 2022                | 2023 | %       |  |
|                   |      |      | Change  |                     |      | Change  |  |
| Arson             | 0    | 0    |         | 0                   | 0    |         |  |
| Break & Enter     | 1    | 0    | -100.0% | 5                   | 4    | -20.0%  |  |
| Theft Over        | 2    | 0    | -100.0% | 6                   | 6    | 0.0%    |  |
| Theft Under       | 0    | 0    | -       | 11                  | 10   | -9.1%   |  |
| Have Stolen Goods | 0    | 0    | -       | 1                   | 0    | -100.0% |  |
| Fraud             | 2    | 4    | 100.0%  | 12                  | 12   | 0.0%    |  |
| Mischief          | 1    | 2    | 100.0%  | 6                   | 8    | 33.3%   |  |
| Total             | 6    | 6    | 0.0%    | 41                  | 40   | -2.4%   |  |



## Drug Crime

| Actual                        | June |             |        | Year to Date - June |      |        |  |
|-------------------------------|------|-------------|--------|---------------------|------|--------|--|
|                               | 2022 | 2022 2023 % |        | 2022                | 2023 | %      |  |
|                               |      |             | Change |                     |      | Change |  |
| Possession                    | 0    | 0           | -      | 0                   | 0    | -      |  |
| Trafficking                   | 0    | 0           | -      | 0                   | 0    | -      |  |
| Importation and<br>Production | 0    | 0           |        | 0                   | 0    |        |  |
| Total                         | 0    | 0           |        | 0                   | 0    |        |  |



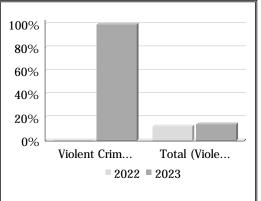
## Clearance Rate

Detachment: 6S - OXFORD Location code(s): 6S00 - OXFORD Area code(s): 6204 - East Zorra Tavistock

Data source date: Report Generated by: 2023/07/01 Mckinnon, Miriam

#### Police Services Board Report for East-Zorra Tavistock Records Management System June - 2023

| Clearance Rate                      |       | June   |            | Year to Date - June |       |            |  |  |
|-------------------------------------|-------|--------|------------|---------------------|-------|------------|--|--|
|                                     | 2022  | 2023   | Difference | 2022                | 2023  | Difference |  |  |
| Violent Crime                       | 0.0%  | 100.0% | 100.0%     | 55.6%               | 72.7% | 17.2%      |  |  |
| Property Crime                      | 0.0%  | 0.0%   | 0.0%       | 2.4%                | 7.5%  | 5.1%       |  |  |
| Drug Crime                          |       |        |            |                     |       |            |  |  |
| Total (Violent,<br>Property & Drug) | 12.5% | 14.3%  | 1.8%       | 17.0%               | 24.5% | 7.6%       |  |  |



Data contained within this report is dynamic in nature and numbers will change over time as the Ontario Provincial Police continue to investigate and solve crime.

Data Utilized

- Major Crimes
- Niche RMS All Offence Level Business Intelligence Cube

Detachment: 6S - OXFORD Location code(s): 6S00 - OXFORD Area code(s): 6204 - East Zorra Tavistock

Data source date: Report Generated by: 2023/07/01 Mckinnon, Miriam

Police Services Board Report for Criminal and Provincial Offenses

# **East-Zorra Tavistock**

# June 2023

| <b>Provincial Offence Notices</b>  |               |                       |  |  |  |  |  |  |  |
|--|---------------|-----------------------|--|--|--|--|--|--|--|
| Charge   | Monthly Total | Total Year to<br>Date |  |  |  |  |  |  |  |
| Impaired   | 0             | 4                     |  |  |  |  |  |  |  |
| Speeding   | 53            | 256                   |  |  |  |  |  |  |  |
| <b>Distracted Driving</b> (Handheld device, Careless driving, etc.)                      | 0             | 8                     |  |  |  |  |  |  |  |
| Seatbelt   | 2             | 6                     |  |  |  |  |  |  |  |
| Criminal Code Traffic (excluding Impaired)   | 0             | 2                     |  |  |  |  |  |  |  |
| Criminal Code Non-Traffic  | 0             | 21                    |  |  |  |  |  |  |  |
| <b>Moving Violations</b> (Fail to Stop, Disobey Sign, Fail to Yield, Improper Turn, etc) | 4             | 14                    |  |  |  |  |  |  |  |
| Non-moving Violations (Licence plate, Insurance, Valtag, etc)                            | 4             | 35                    |  |  |  |  |  |  |  |
| Other Provincial Offence Statutes (Trespass, Liquor, Cannabis, etc)                      | 0             | 3                     |  |  |  |  |  |  |  |
| CMV (Half load, insecure load, etc)  | 0             | 2                     |  |  |  |  |  |  |  |
| Total  | 63            | 351                   |  |  |  |  |  |  |  |
| Bylaw  |               |                       |  |  |  |  |  |  |  |
| Bylaw Tickets (Parking, Noise, etc.)   | 0             | 1                     |  |  |  |  |  |  |  |
| Warnings   | 47            | 133                   |  |  |  |  |  |  |  |



## Calls For Service (CFS) Billing Summary Report

#### East Zorra Tavistock June - 2023

| Billing Categories  |      |                 | 2023             |                                | 2022 |                 |                  |                                |
|---|------|-----------------|------------------|--------------------------------|------|-----------------|------------------|--------------------------------|
| (Billing categories below do not match traditional crime groupings) | June | Year to<br>Date | Time<br>Standard | Year To Date<br>Weighted Hours | June | Year to<br>Date | Time<br>Standard | Year To Date<br>Weighted Hours |
| Violent Criminal Code   | 1    | 11              | 15.8             | 173.8                          | 1    | 9               | 15.8             | 142.2                          |
| Property Crime Violations   | 7    | 41              | 6.4              | 262.4                          | 8    | 48              | 6.4              | 307.2                          |
| Other Criminal Code Violations (Excluding traffic)                  | 0    | 9               | 7.5              | 67.5                           | 0    | 3               | 7.5              | 22.5                           |
| Drug Possession   | 1    | 1               | 7.1              | 7.1                            | 0    | 0               |                  | 0.0                            |
| Statutes & Acts   | 6    | 27              | 3.4              | 91.8                           | 5    | 23              | 3.4              | 78.2                           |
| Operational   | 18   | 138             | 3.8              | 524.4                          | 35   | 187             | 3.8              | 710.6                          |
| Operational2  | 12   | 47              | 1.4              | 65.8                           | 11   | 32              | 1.4              | 44.8                           |
| Traffic   | 9    | 49              | 3.7              | 181.3                          | 9    | 50              | 3.7              | 185.0                          |
| Total   | 54   | 323             |                  | 1,374.1                        | 69   | 352             |                  | 1,490.5                        |

#### **Note to Detachment Commanders:**

- The content of each report is to be shared by the Detachment Commander <u>only</u> with the municipality for which it was generated. The municipality may treat this as a public document and distribute it as they wish.
- All data is sourced from the Niche RMS application. Included are 'reported' occurrences (actuals and unfounded occurrences) for 'billable' occurrences ONLY. Data is refreshed on a weekly basis.
- The Traffic category includes motor vehicle collision (MVC) occurrences entered into Niche (UCR code 8521). MVCs are NOT sourced from the eCRS application for this report.
- Only the primary violation is counted within an occurrence.
- Time standards displayed are for the 2023 billing period.

#### **Note to Municipalities:**

- Data contained within this report is dynamic in nature and numbers will change over time as the Ontario Provincial Police continues to investigate and solve crime.
- This report is NOT to be used for crime trend analysis as not all occurrences are included.
- Data groupings within this report do not match traditional crime groupings seen in other public reports such as the OPP Police Services Board reports or Statistics Canada reporting.



Coordinator: O.P.P. Constable Patti Cote W.P.S. S/Pc Shaylyn Jackson

E-mail: oxfordcs@execulink.com

Web site: http://www.oxfordcrimestoppers.com

Board of Directors, Crime Stoppers of Oxford Inc. To:

Inspector Tony Hymers, Oxford OPP Cc: Staff Sgt Jen Ormsby, Oxford OPP Det/Sgt. Mike Haegens, Woodstock PS

## **Monthly Statistics for June 2023**

- 29 Total Calls received this month.
- 12 Woodstock PS tips
- 13 OPP tips
- 0 Assigned/out to other Crime Stoppers programs or Agency
- 4 Not Assigned

## STATS FOR OPP: TIPS RECEIVED PER ZONE

8 for Tillsonburg

2 for Ingersoll

1 for Zorra

2 for Norwich

0 for South-West Oxford

0 for East Zorra-Tavistock

0 for Blandford-Blenheim

# **Meetings/Events Attended This Month**

OACS Conference – June 2<sup>nd</sup> – Guelph

Monthly meeting – June 13<sup>th</sup>

Golf Tournament - June 15th - Ingersoll



## **Awareness**

### **Media Relations:**

• Patti and Shaylyn prepare media releases and social media posts for Woodstock City and Oxford OPP which are picked up by local media outlets

**Fundraising:** Art at the Inn

**Promotions:** 

**Upcoming Events** 



Co-coordinator: OPP Cst. Patti Cote, WPS S/Pc Shaylyn Jackson

Chairperson: Mr. Glen Blair

# **Statistics**

|                             | This Month    | YTD   | SI (1991)    |
|-----------------------------|---------------|-------|--------------|
| Tips Received               | 29            | 141   | 11517        |
| Arrests                     | 0             | 1     | 2051         |
| WPS Arrests                 | 0             | 1     | n/a          |
| OPP Arrests                 | 0             | 0     | n/a          |
| Other Arrests (Immigration) | 0             | 0     | 0            |
| Web Tips                    | 17            | 92    | 1930(2006)   |
| In-House                    | 3             | 20    | 1673(2004)   |
| Call Centre                 | 10            | 43    | 2473(2004)   |
| E-Transfer                  |               |       | 1352 (2004)  |
|                             | Cases Cleared |       |              |
| Total Cleared               | 9             | 17    | 1,451        |
| Total Charges Laid          | 0             | 2     | 2,834        |
| WPS Charges                 | 0             | 2     | n/a          |
| OPP Charges                 | 0             | 0     | n/a          |
| Rewards Approved            | 2             | 2     | 1501         |
| Property Recovered          | 0             | 0     | \$2,308,805  |
| Narcotics recovered         | 1             | 1     | \$8,756,659  |
|                             |               | Total | \$11,045,464 |
|                             |               |       |              |
|                             |               |       |              |

Respectfully Submitted by **Patti Cote, Shaylyn Jackson Police Co-coordinator Crime Stoppers of Oxford** Oxford County O.P.P./Woodstock Police Service Page 24 #7.C



# **Oxford Detachment**



# **East Zorra-Tavistock**

# **Police Services Board Report**





# Police Services Board Report for EAST ZORRA-TAVISTOCK 2023/Jul

| Public Complaints |   |  |  |  |  |  |  |  |
|-------------------|---|--|--|--|--|--|--|--|
| Policy            | 0 |  |  |  |  |  |  |  |
| Service           | 0 |  |  |  |  |  |  |  |
| Conduct           | 0 |  |  |  |  |  |  |  |

Date information collected from Professional Standards Bureau Commander Reports: 2023-08-21 Data Source

Ontario Provincial Police, Professional Standards Bureau Commander Reports

- Includes all public policy, service and conduct complaints submitted to the Office of the Independent Police Review Director (OIPRD)

| Secondary Employment |  |
|----------------------|--|
| 0                    |  |

| Daily Activity Reporting Patrol Hours |          |  |  |  |  |  |  |
|---------------------------------------|----------|--|--|--|--|--|--|
| Total Hours                           | 2023/Jul |  |  |  |  |  |  |
| Number of Cruiser Patrol Hours        | 187.75   |  |  |  |  |  |  |
| Number of Motorcycle Patrol Hours     | 0.00     |  |  |  |  |  |  |
| Number of Marine Patrol Hours         | 0.00     |  |  |  |  |  |  |
| Number of ATV Patrol Hours            | 0.00     |  |  |  |  |  |  |
| Number of Snowmobile Patrol Hours     | 0.00     |  |  |  |  |  |  |
| Number of Bicycle Patrol Hours        | 0.00     |  |  |  |  |  |  |
| Number of Foot Patrol Hours           | 5.00     |  |  |  |  |  |  |
| Number of School Patrol Hours         | 0.00     |  |  |  |  |  |  |

Data source (Daily Activity Reporting System) date: 2023/08/19

| Staffing Updates |  |
|------------------|--|
| Transfers:       | 2 EPOS // A/SGT IN TEMPORARY ASSIGNMENT // A/S/SGT |

| Detachment Initiatives                   |   |  |  |  |  |  |  |  |
|--|---|--|--|--|--|--|--|--|
| Crime and Traffic Campaigns/Initiatives: | OPERATION SAFE DRIVER SUN JUL 09, 2023 - SAT JUL 25, 2023 |  |  |  |  |  |  |  |
| Other:                                   | JULY 1 - CANADA DAY PARADE                                |  |  |  |  |  |  |  |

Detachment: 6S - OXFORD Location code(s): 6S00 - OXFORD

Area code(s): 6204 - East Zorra Tavistock (old association)

Report Generated by: Mckinnon, Miriam

### Police Services Board Report for 'East-Zorra Tavistock' Motor Vehicle Collisions Records Management System

**July 2023** 

| Notor Vehicle Collisions by Type |      |      |          |      |           |          |                           |  |  |  |
|----------------------------------|------|------|----------|------|-----------|----------|---------------------------|--|--|--|
| Incidents                        |      | Jul  | v        | Y    | ear to Da | ate July | 8 8                       |  |  |  |
|                                  | 2022 | 2023 | % Change | 2022 | 2023      | % Change | Incidents 4               |  |  |  |
| Fatal                            | 0    | 0    | N/C      | 0    | 0         | N/C      |                           |  |  |  |
| Personal Injury                  | 4    | 1    | -75.0%   | 7    | 5         | -28.6%   |                           |  |  |  |
| Property Damage                  | 7    | 4    | -42.9%   | 44   | 49        | 11.4%    | 0 Fatal Personal Property |  |  |  |
| Total                            | 11   | 5    | -54.5%   | 51   | 54        | 5.9%     | Injury Damage             |  |  |  |
|                                  |      |      | -        |      |           |          | ■ 2022 ■ 2023             |  |  |  |
|                                  |      |      |          |      |           |          |                           |  |  |  |
|                                  |      |      |          |      |           |          |                           |  |  |  |

Data contained within this report is dynamic in nature and numbers will change over time as the Ontario Provincial Police continue to investigate and solve crime.

#### **Data Utilized**

Niche RMS All Offence Level Business Intelligence Cube

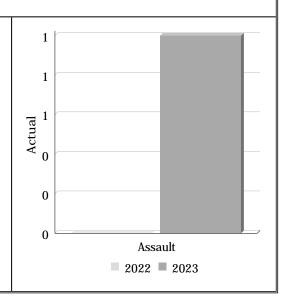
**Detachment:** 6S - OXFORD **Area:** East-Zorra Tavistock

**Data source date:** 2023/08/08

### Police Services Board Report for East-Zorra Tavistock Records Management System July - 2023

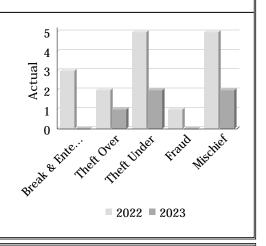
# Violent Crime

| Actual                           |      | July | ,           | Year to Date - July |      |             |  |
|----------------------------------|------|------|-------------|---------------------|------|-------------|--|
|                                  | 2022 | 2023 | %<br>Change | 2022                | 2023 | %<br>Change |  |
| Murder                           | 0    | 0    |             | 0                   | 0    |             |  |
| Other Offences Causing<br>Death  | 0    | 0    |             | 0                   | 0    |             |  |
| Attempted Murder                 | 0    | 0    |             | 0                   | 0    |             |  |
| Sexual Assault                   | 0    | 0    | -           | 2                   | 1    | -50.0%      |  |
| Assault                          | 0    | 1    |             | 5                   | 8    | 60.0%       |  |
| Abduction                        | 0    | 0    |             | 0                   | 0    |             |  |
| Robbery                          | 0    | 0    |             | 1                   | 0    | -100.0%     |  |
| Other Crimes Against a<br>Person | 0    | 0    |             | 1                   | 3    | 200.0%      |  |
| Total                            | 0    | 1    |             | 9                   | 12   | 33.3%       |  |



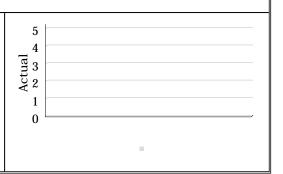
### **Property Crime**

| Actual            |      | July | <b>y</b> | Year to Date - July |      |         |  |
|-------------------|------|------|----------|---------------------|------|---------|--|
|                   | 2022 | 2023 | %        | 2022                | 2023 | %       |  |
|                   |      |      | Change   |                     |      | Change  |  |
| Arson             | 0    | 0    |          | 0                   | 0    |         |  |
| Break & Enter     | 3    | 0    | -100.0%  | 8                   | 4    | -50.0%  |  |
| Theft Over        | 2    | 1    | -50.0%   | 8                   | 7    | -12.5%  |  |
| Theft Under       | 5    | 2    | -60.0%   | 16                  | 12   | -25.0%  |  |
| Have Stolen Goods | 0    | 0    |          | 1                   | 0    | -100.0% |  |
| Fraud             | 1    | 0    | -100.0%  | 13                  | 13   | 0.0%    |  |
| Mischief          | 5    | 2    | -60.0%   | 11                  | 12   | 9.1%    |  |
| Total             | 16   | 5    | -68.8%   | 57                  | 48   | -15.8%  |  |



# Drug Crime

| Actual                     |      | July | I           | Year to Date - July |      |             |  |
|----------------------------|------|------|-------------|---------------------|------|-------------|--|
|                            | 2022 | 2023 | %<br>Change | 2022                | 2023 | %<br>Change |  |
| Possession                 | 0    | 0    |             | 0                   | 0    |             |  |
| Trafficking                | 0    | 0    |             | 0                   | 0    |             |  |
| Importation and Production | 0    | 0    |             | 0                   | 0    |             |  |
| Total                      | 0    | 0    |             | 0                   | 0    |             |  |



Detachment: 6S - OXFORD Location code(s): 6S00 - OXFORD Area code(s): 6204 - East Zorra Tavistock

Data source date: Report Generated by: 2023/08/05 Mckinnon, Miriam

### Police Services Board Report for East-Zorra Tavistock Records Management System July - 2023

| Clearance Rate                      |      |        |            |       |            |            |            |                 |                 |                 |
|-------------------------------------|------|--------|------------|-------|------------|------------|------------|-----------------|-----------------|-----------------|
| Clearance Rate                      | July |        |            | Yea   | ır to Date | - July     | 100%       |                 |                 |                 |
|                                     | 2022 | 2023   | Difference | 2022  | 2023       | Difference | 80%        | _               |                 |                 |
| Violent Crime                       |      | 100.0% |            | 55.6% | 75.0%      | 19.4%      | 60%<br>40% |                 |                 |                 |
| Property Crime                      | 6.2% | 0.0%   | -6.2%      | 3.5%  | 6.2%       | 2.7%       | 20%        |                 |                 |                 |
| Drug Crime                          |      |        |            |       |            |            | 0%         | Violent<br>Crim | Property<br>Cri | Total<br>(Viole |
| Total (Violent,<br>Property & Drug) | 6.2% | 28.6%  | 22.3%      | 14.5% | 23.8%      | 9.3%       |            | CHIII           | □ 2022 ■ 2023   | ,               |

Data contained within this report is dynamic in nature and numbers will change over time as the Ontario Provincial Police continue to investigate and solve crime.

Data Utilized

- Major Crimes
- Niche RMS All Offence Level Business Intelligence Cube

Detachment: 6S - OXFORD Location code(s): 6S00 - OXFORD Area code(s): 6204 - East Zorra Tavistock

Data source date: Report Generated by: 2023/08/05 Mckinnon, Miriam

Police Services Board Report for Criminal and Provincial Offenses

# **East-Zorra Tavistock**

# July 2023

| Provincial Offence Notices   |               |                       |  |  |  |  |  |  |  |
|--|---------------|-----------------------|--|--|--|--|--|--|--|
| Charge   | Monthly Total | Total Year to<br>Date |  |  |  |  |  |  |  |
| Impaired   | 2             | 6                     |  |  |  |  |  |  |  |
| Speeding   | 41            | 297                   |  |  |  |  |  |  |  |
| <b>Distracted Driving</b> (Handheld device, Careless driving, etc.)                      | 0             | 8                     |  |  |  |  |  |  |  |
| Seatbelt   | 0             | 6                     |  |  |  |  |  |  |  |
| Criminal Code Traffic (excluding Impaired)   | 1             | 3                     |  |  |  |  |  |  |  |
| Criminal Code Non-Traffic  | 4             | 25                    |  |  |  |  |  |  |  |
| <b>Moving Violations</b> (Fail to Stop, Disobey Sign, Fail to Yield, Improper Turn, etc) | 4             | 18                    |  |  |  |  |  |  |  |
| Non-moving Violations (Licence plate, Insurance, Valtag, etc)                            | 7             | 42                    |  |  |  |  |  |  |  |
| Other Provincial Offence Statutes (Trespass, Liquor, Cannabis, etc)                      | 0             | 3                     |  |  |  |  |  |  |  |
| CMV (Half load, insecure load, etc)  | 0             | 2                     |  |  |  |  |  |  |  |
| Total  | 59            | 410                   |  |  |  |  |  |  |  |
| Bylaw  |               |                       |  |  |  |  |  |  |  |
| Bylaw Tickets (Parking, Noise, etc.)   | 0             | 1                     |  |  |  |  |  |  |  |
| Warnings   | 34            | 167                   |  |  |  |  |  |  |  |



## Calls For Service (CFS) Billing Summary Report

#### East Zorra Tavistock July - 2023

| Billing Categories  |      |                 | 2023             |                                | 2022 |                 |                  |                                |  |
|---|------|-----------------|------------------|--------------------------------|------|-----------------|------------------|--------------------------------|--|
| (Billing categories below do not match traditional crime groupings) | July | Year to<br>Date | Time<br>Standard | Year To Date<br>Weighted Hours | July | Year to<br>Date | Time<br>Standard | Year To Date<br>Weighted Hours |  |
| Violent Criminal Code   | 1    | 12              | 15.8             | 189.6                          | 0    | 9               | 15.8             | 142.2                          |  |
| Property Crime Violations   | 6    | 50              | 6.4              | 320.0                          | 17   | 65              | 6.4              | 416.0                          |  |
| Other Criminal Code Violations (Excluding traffic)                  | 2    | 11              | 7.5              | 82.5                           | 0    | 3               | 7.5              | 22.5                           |  |
| Drug Possession   | 0    | 1               | 7.1              | 7.1                            | 0    | 0               |                  | 0.0                            |  |
| Statutes & Acts   | 3    | 31              | 3.4              | 105.4                          | 2    | 25              | 3.4              | 85.0                           |  |
| Operational   | 34   | 179             | 3.8              | 680.2                          | 35   | 222             | 3.8              | 843.6                          |  |
| Operational2  | 7    | 54              | 1.4              | 75.6                           | 10   | 42              | 1.4              | 58.8                           |  |
| Traffic   | 2    | 51              | 3.7              | 188.7                          | 12   | 62              | 3.7              | 229.4                          |  |
| Total   | 55   | 389             |                  | 1,649.1                        | 76   | 428             |                  | 1,797.5                        |  |

#### Note to Detachment Commanders:

- The content of each report is to be shared by the Detachment Commander <u>only</u> with the municipality for which it was generated. The municipality may treat this as a public document and distribute it as they wish.
- All data is sourced from the Niche RMS application. Included are 'reported' occurrences (actuals and unfounded occurrences) for 'billable' occurrences ONLY. Data is refreshed on a weekly basis.
- The Traffic category includes motor vehicle collision (MVC) occurrences entered into Niche (UCR code 8521). MVCs are NOT sourced from the eCRS application for this report.
- Only the primary violation is counted within an occurrence.
- Time standards displayed are for the 2023 billing period.

### Note to Municipalities:

- Data contained within this report is dynamic in nature and numbers will change over time as the Ontario Provincial Police continues to investigate and solve crime.
- This report is NOT to be used for crime trend analysis as not all occurrences are included.
- Data groupings within this report do not match traditional crime groupings seen in other public reports such as the OPP Police Services Board reports or Statistics Canada reporting.



Coordinator: O.P.P. Constable Patti Cote W.P.S. S/Pc Shaylyn Jackson

E-mail: oxfordcs@execulink.com

Web site: http: www.oxfordcrimestoppers.com

To: Board of Directors, Crime Stoppers of Oxford Inc.

Cc: Inspector Tony Hymers, Oxford OPP Staff Sgt Jen Ormsby, Oxford OPP Det/Sgt. Mike Haegens, Woodstock PS

## **Monthly Statistics for July 2023**

- 23 Total Calls received this month.
- 11 Woodstock PS tips
- 9 OPP tips
- 5 Assigned/out to other Crime Stoppers programs or Agency
- 1 Not Assigned

### STATS FOR OPP: TIPS RECEIVED PER ZONE

6 for Tillsonburg

2 for Ingersoll

0 for Zorra

0 for Norwich

1 for South-West Oxford

0 for East Zorra-Tavistock

0 for Blandford-Blenheim

# **Meetings/Events Attended This Month**

Monthly meeting – July 11th



## **Awareness**

### **Media Relations:**

• Patti and Shaylyn prepare media releases and social media posts for Woodstock City and Oxford OPP which are picked up by local media outlets

### **Fundraising:**

### **Promotions:**

# **Upcoming Events**

August 6th – Woodstock Punjabi Community Annual Picnic- Woodstock Fairgrounds

Sept 9th – Jeep Show & Shine in Tillsonburg

Sept 10<sup>th</sup> – Art at the Inn

Oct 22<sup>nd</sup> – Poker Run

Nov 14th – Human Trafficking Awareness Event



Co-coordinator: OPP Cst. Patti Cote, WPS S/Pc Shaylyn Jackson

Chairperson: Mr. Glen Blair

# **Statistics**

|                             | This Month    | YTD   | SI (1991)    |
|-----------------------------|---------------|-------|--------------|
| Tips Received               | 23            | 164   | 11540        |
| Arrests                     | 0             | 1     | 2051         |
| WPS Arrests                 | 0             | 1     | n/a          |
| OPP Arrests                 | 0             | 0     | n/a          |
| Other Arrests (Immigration) | 0             | 0     | 0            |
| Web Tips                    | 20            | 112   | 1950(2006)   |
| In-House                    | 2             | 22    | 1675(2004)   |
| Call Centre                 | 1             | 44    | 2474(2004)   |
| E-Transfer                  |               |       | 1352 (2004)  |
| Taral Classes 1             | Cases Cleared | 17    | 1 451        |
| Total Cleared               | 0             | 17    | 1,451        |
| Total Charges Laid          | 0             | 2     | 2,834        |
| WPS Charges                 | 0             | 2     | n/a          |
| OPP Charges                 | 0             | 0     | n/a          |
| Rewards Approved            | 0             | 2     | 1501         |
| Property Recovered          | 0             | 0     | \$2,308,805  |
| Narcotics recovered         | 0             | 1     | \$8,756,659  |
|                             |               | Total | \$11,045,464 |
|                             |               |       |              |
|                             |               |       |              |

Respectfully Submitted by **Patti Cote, Shaylyn Jackson Police Co-coordinator Crime Stoppers of Oxford** Oxford County O.P.P./Woodstock Police Service Page 34 #7.d



# **Oxford Detachment**



# **East Zorra-Tavistock**

# **Police Services Board Report**





# Police Services Board Report for East Zorra-Tavistock 2023/Aug

| Public Complaints |   |  |  |  |  |  |
|-------------------|---|--|--|--|--|--|
| Policy            | 0 |  |  |  |  |  |
| Service           | 0 |  |  |  |  |  |
| Conduct           | 0 |  |  |  |  |  |

Date information collected from Professional Standards Bureau Commander Reports: 2023-09-08 Data Source

Ontario Provincial Police, Professional Standards Bureau Commander Reports

- Includes all public policy, service and conduct complaints submitted to the Office of the Independent Police Review Director (OIPRD)

| Secondary Employment |
|----------------------|
| 0                    |

| Daily Activity Reporting Patrol Hours |          |  |  |  |  |  |
|---------------------------------------|----------|--|--|--|--|--|
| Total Hours                           | 2023/Aug |  |  |  |  |  |
| Number of Cruiser Patrol Hours        | 338.00   |  |  |  |  |  |
| Number of Motorcycle Patrol Hours     | 0.00     |  |  |  |  |  |
| Number of Marine Patrol Hours         | 0.00     |  |  |  |  |  |
| Number of ATV Patrol Hours            | 0.00     |  |  |  |  |  |
| Number of Snowmobile Patrol Hours     | 0.00     |  |  |  |  |  |
| Number of Bicycle Patrol Hours        | 0.00     |  |  |  |  |  |
| Number of Foot Patrol Hours           | 14.50    |  |  |  |  |  |
| Number of School Patrol Hours         | 0.00     |  |  |  |  |  |

Data source (Daily Activity Reporting System) date: 2023/09/30

## Staffing Updates

| Detachment Initiatives                      |  |  |  |  |  |  |
|---|--|--|--|--|--|--|
| Number of Targeted<br>Media Releases:       |  |  |  |  |  |  |
| Crime and Traffic<br>Campaigns/Initiatives: | Civic Day Long Weekend Fri Aug 04, 2023 - Mon Aug 07, 2023 |  |  |  |  |  |
| Other:                                      | Aug 24 - Crossing Guard training session                   |  |  |  |  |  |

Detachment: 6S - OXFORD Location code(s): 6S00 - OXFORD

Area code(s): 6204 - East Zorra Tavistock (old association)

Report Generated by: Mckinnon, Miriam

### Police Services Board Report for 'East Zorra-Tavistock' Motor Vehicle Collisions Records Management System

August 2023

| Motor Vehicle Collisions by Type |      |      |          |      |            |          |  |  |  |
|----------------------------------|------|------|----------|------|------------|----------|--|--|--|
|                                  |      |      |          |      |            |          | 8  |  |  |
| Incidents                        |      | Aug  | ust      | Yea  | ar to Date | e August | \$ 6                                     |  |  |
|                                  | 2022 | 2023 | % Change | 2022 | 2023       | % Change | st 6 c c c c c c c c c c c c c c c c c c |  |  |
| Fatal                            | 0    | 0    | N/C      | 0    | 0          | N/C      |  |  |  |
| Personal Injury                  | 0    | 1    | N/C      | 7    | 6          | -14.3%   | 6  |  |  |
| Property Damage                  | 7    | 1    | -85.7%   | 51   | 52         | 2.0%     | 6 Fatal Personal Property                |  |  |
| Total                            | 7    | 2    | -71.4%   | 58   | 58         | 0.0%     |  |  |  |
|                                  |      |      |          |      |            |          | ■ 2022 <b>■</b> 2023                     |  |  |
|                                  |      |      |          |      |            |          |  |  |  |
|                                  |      |      |          |      |            |          |  |  |  |
|                                  |      |      |          |      |            |          |  |  |  |

Data contained within this report is dynamic in nature and numbers will change over time as the Ontario Provincial Police continue to investigate and solve crime.

Data Utilized

Niche RMS All Offence Level Business Intelligence Cube

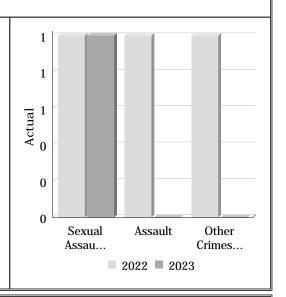
Detachment: 6S - OXFORD
Area: East Zorra-Tavistock

Data source date: 2023/09/06

### Police Services Board Report for East Zorra-Tavistock Records Management System August - 2023

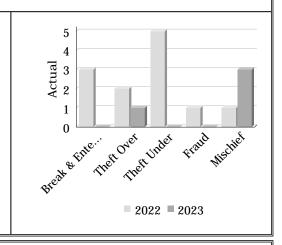
| 1   | /io  | lent | Crime |
|-----|------|------|-------|
| ∥ \ | / 10 | lent | Crime |

| Violent Crinie                   |      |      |         |                       |      |         |  |
|----------------------------------|------|------|---------|-----------------------|------|---------|--|
| Actual                           |      | Augu | ıst     | Year to Date - August |      |         |  |
|                                  | 2022 | 2023 | %       | 2022                  | 2023 | %       |  |
|                                  |      |      | Change  |                       |      | Change  |  |
| Murder                           | 0    | 0    |         | 0                     | 0    |         |  |
| Other Offences Causing<br>Death  | 0    | 0    |         | 0                     | 0    |         |  |
| Attempted Murder                 | 0    | 0    | -       | 0                     | 0    |         |  |
| Sexual Assault                   | 1    | 1    | 0.0%    | 3                     | 2    | -33.3%  |  |
| Assault                          | 1    | 0    | -100.0% | 6                     | 8    | 33.3%   |  |
| Abduction                        | 0    | 0    |         | 0                     | 0    |         |  |
| Robbery                          | 0    | 0    |         | 1                     | 0    | -100.0% |  |
| Other Crimes Against a<br>Person | 1    | 0    | -100.0% | 2                     | 3    | 50.0%   |  |
| Total                            | 3    | 1    | -66.7%  | 12                    | 13   | 8.3%    |  |



## **Property Crime**

| Actual            | August |      |         | Year to Date - August |      |         |
|-------------------|--------|------|---------|-----------------------|------|---------|
|                   | 2022   | 2023 | %       | 2022                  | 2023 | %       |
|                   |        |      | Change  |                       |      | Change  |
| Arson             | 0      | 0    |         | 0                     | 0    |         |
| Break & Enter     | 3      | 0    | -100.0% | 11                    | 4    | -63.6%  |
| Theft Over        | 2      | 1    | -50.0%  | 10                    | 8    | -20.0%  |
| Theft Under       | 5      | 0    | -100.0% | 21                    | 13   | -38.1%  |
| Have Stolen Goods | 0      | 0    |         | 1                     | 0    | -100.0% |
| Fraud             | 1      | 0    | -100.0% | 14                    | 14   | 0.0%    |
| Mischief          | 1      | 3    | 200.0%  | 12                    | 16   | 33.3%   |
| Total             | 12     | 4    | -66.7%  | 69                    | 55   | -20.3%  |



### Drug Crime

| Actual                     | August                |   |  | Year to Date -<br>August |      |             |
|----------------------------|-----------------------|---|--|--------------------------|------|-------------|
|                            | 2022 2023 %<br>Change |   |  | 2022                     | 2023 | %<br>Change |
| Possession                 | 0                     | 0 |  | 0                        | 0    |             |
| Trafficking                | 0                     | 0 |  | 0                        | 0    |             |
| Importation and Production | 0                     | 0 |  | 0                        | 0    |             |
| Total                      | 0                     | 0 |  | 0                        | 0    |             |



Detachment: 6S - OXFORD Location code(s): 6S00 - OXFORD Area code(s): 6204 - East Zorra Tavistock

Data source date: Report Generated by: 2023/09/02 Mckinnon, Miriam

### Police Services Board Report for East Zorra-Tavistock Records Management System August - 2023

| Clearance Rate                      |       |        |            |       |                       |            |  |
|-------------------------------------|-------|--------|------------|-------|-----------------------|------------|--|
| Clearance Rate                      |       | August |            |       | Year to Date - August |            |  |
|                                     | 2022  | 2023   | Difference | 2022  | 2023                  | Difference |  |
| Violent Crime                       | 33.3% | 0.0%   | -33.3%     | 50.0% | 69.2%                 | 19.2%      |  |
| Property Crime                      | 0.0%  | 25.0%  | 25.0%      | 2.9%  | 7.3%                  | 4.4%       |  |
| Drug Crime                          |       |        |            |       |                       |            |  |
| Total (Violent,<br>Property & Drug) | 12.5% | 20.0%  | 7.5%       | 14.1% | 22.5%                 | 8.4%       |  |

Data contained within this report is dynamic in nature and numbers will change over time as the Ontario Provincial Police continue to investigate and solve crime.

Data Utilized

- Major Crimes
- Niche RMS All Offence Level Business Intelligence Cube

Detachment: 6S - OXFORD Location code(s): 6S00 - OXFORD Area code(s): 6204 - East Zorra Tavistock

Data source date: Report Generated by: 2023/09/02 Mckinnon, Miriam

Police Services Board Report for Criminal and Provincial Offenses

# **East Zorra-Tavistock**

# August 2023

| Provincial Offence Notices   |               |                       |  |  |  |  |  |  |
|--|---------------|-----------------------|--|--|--|--|--|--|
| Charge   | Monthly Total | Total Year to<br>Date |  |  |  |  |  |  |
| Impaired   | 0             | 6                     |  |  |  |  |  |  |
| Speeding   | 95            | 392                   |  |  |  |  |  |  |
| <b>Distracted Driving</b> (Handheld device, Careless driving, etc.)                      | 1             | 9                     |  |  |  |  |  |  |
| Seatbelt   | 7             | 13                    |  |  |  |  |  |  |
| Criminal Code Traffic (excluding Impaired)   | 0             | 3                     |  |  |  |  |  |  |
| Criminal Code Non-Traffic  | 1             | 26                    |  |  |  |  |  |  |
| <b>Moving Violations</b> (Fail to Stop, Disobey Sign, Fail to Yield, Improper Turn, etc) | 3             | 21                    |  |  |  |  |  |  |
| <b>Non-moving Violations</b> (Licence plate, Insurance, Valtag, etc)                     | 7             | 49                    |  |  |  |  |  |  |
| Other Provincial Offence Statutes (Trespass, Liquor, Cannabis, etc)                      | 0             | 3                     |  |  |  |  |  |  |
| CMV (Half load, insecure load, etc)  | 0             | 2                     |  |  |  |  |  |  |
| Total  | 114           | 524                   |  |  |  |  |  |  |
| Bylaw  |               |                       |  |  |  |  |  |  |
| Bylaw Tickets (Parking, Noise, etc.)   | 0             | 1                     |  |  |  |  |  |  |
| Warnings   | 49            | 216                   |  |  |  |  |  |  |



## Calls For Service (CFS) Billing Summary Report

#### East Zorra Tavistock August - 2023

| Billing Categories<br>(Billing categories below do not match<br>traditional crime groupings) | 2023   |                 |                  |                                | 2022   |                 |                  |                                |  |
|--|--------|-----------------|------------------|--------------------------------|--------|-----------------|------------------|--------------------------------|--|
|  | August | Year to<br>Date | Time<br>Standard | Year To Date<br>Weighted Hours | August | Year to<br>Date | Time<br>Standard | Year To Date<br>Weighted Hours |  |
| Violent Criminal Code  | 1      | 13              | 15.8             | 205.4                          | 3      | 12              | 15.8             | 189.6                          |  |
| Property Crime Violations  | 4      | 57              | 6.4              | 364.8                          | 14     | 79              | 6.4              | 505.6                          |  |
| Other Criminal Code Violations (Excluding traffic)   | 0      | 11              | 7.5              | 82.5                           | 1      | 4               | 7.5              | 30.0                           |  |
| Drug Possession  | 0      | 1               | 7.1              | 7.1                            | 0      | 0               |                  | 0.0                            |  |
| Statutes & Acts  | 2      | 34              | 3.4              | 115.6                          | 2      | 27              | 3.4              | 91.8                           |  |
| Operational  | 16     | 199             | 3.8              | 756.2                          | 26     | 249             | 3.8              | 946.2                          |  |
| Operational2   | 10     | 64              | 1.4              | 89.6                           | 10     | 52              | 1.4              | 72.8                           |  |
| Traffic  | 2      | 56              | 3.7              | 207.2                          | 7      | 69              | 3.7              | 255.3                          |  |
| Total  | 35     | 435             |                  | 1,828.4                        | 63     | 492             |                  | 2,091.3                        |  |

#### **Note to Detachment Commanders:**

- The content of each report is to be shared by the Detachment Commander <u>only</u> with the municipality for which it was generated. The municipality may treat this as a public document and distribute it as they wish.
- All data is sourced from the Niche RMS application. Included are 'reported' occurrences (actuals and unfounded occurrences) for 'billable' occurrences ONLY. Data is refreshed on a weekly basis.
- The Traffic category includes motor vehicle collision (MVC) occurrences entered into Niche (UCR code 8521). MVCs are NOT sourced from the eCRS application for this report.
- Only the primary violation is counted within an occurrence.
- Time standards displayed are for the 2023 billing period.

#### **Note to Municipalities:**

- Data contained within this report is dynamic in nature and numbers will change over time as the Ontario Provincial Police continues to investigate and solve crime.
- This report is NOT to be used for crime trend analysis as not all occurrences are included.
- Data groupings within this report do not match traditional crime groupings seen in other public reports such as the OPP Police Services Board reports or Statistics Canada reporting.



Coordinator: O.P.P. Constable Patti Cote W.P.S. S/Pc Shaylyn Jackson

E-mail: oxfordcs@execulink.com

Web site: http: www.oxfordcrimestoppers.com

To: Board of Directors, Crime Stoppers of Oxford Inc.

Cc: Inspector Tony Hymers, Oxford OPP Staff Sgt Jen Ormsby, Oxford OPP Det/Sgt. Mike Haegens, Woodstock PS

## **Monthly Statistics for August 2023**

- 29 Total Calls received this month.
- 8 Woodstock PS tips
- 16 OPP tips
- 5 Assigned/out to other Crime Stoppers programs or Agency
- 0 Not Assigned

### STATS FOR OPP: TIPS RECEIVED PER ZONE

5 for Tillsonburg

4 for Ingersoll

4 for Zorra

2 for Norwich

1 for South-West Oxford

0 for East Zorra-Tavistock

0 for Blandford-Blenheim

# **Meetings/Events Attended This Month**

Monthly meeting – August 8<sup>th</sup> 2023 13U National Baseball Championships - August 24th-27<sup>th</sup>



### **Awareness**

### **Media Relations:**

• Patti and Shaylyn prepare media releases and social media posts for Woodstock City and Oxford OPP which are picked up by local media outlets

### **Fundraising:**

### **Promotions:**

# **Upcoming Events**

Sept 9<sup>th</sup> – Jeep Show & Shine in Tillsonburg Sept 10<sup>th</sup> – Art at the Inn Sept 12<sup>th</sup> to 14<sup>th</sup> – Outdoor Farm Show Oct 22<sup>nd</sup> – Poker Run Nov 14<sup>th</sup> – Human Trafficking Awareness Event



Co-coordinator: OPP Cst. Patti Cote, WPS S/Pc Shaylyn Jackson

Chairperson: Mr. Glen Blair

# **Statistics**

|                             | This Month | YTD   | SI (1991)    |  |  |  |  |  |  |
|-----------------------------|------------|-------|--------------|--|--|--|--|--|--|
| Tips Received               | 29         | 193   | 11569        |  |  |  |  |  |  |
| Arrests                     | 0          | 1     | 2051         |  |  |  |  |  |  |
| WPS Arrests                 | 0          | 1     | n/a          |  |  |  |  |  |  |
| OPP Arrests                 | 0          | 0     | n/a          |  |  |  |  |  |  |
| Other Arrests (Immigration) | 0          | 0     | 0            |  |  |  |  |  |  |
| Web Tips                    | 17         | 129   | 1967(2006)   |  |  |  |  |  |  |
| In-House                    | 5          | 27    | 1680(2004)   |  |  |  |  |  |  |
| Call Centre                 | 7          | 51    | 2481(2004)   |  |  |  |  |  |  |
| E-Transfer                  |            |       | 1352 (2004)  |  |  |  |  |  |  |
| Cases Cleared               |            |       |              |  |  |  |  |  |  |
| Total Cleared               | 0          | 17    | 1,451        |  |  |  |  |  |  |
| Total Charges Laid          | 0          | 2     | 2,834        |  |  |  |  |  |  |
| WPS Charges                 | 0          | 2     | n/a          |  |  |  |  |  |  |
| OPP Charges                 | 0          | 0     | n/a          |  |  |  |  |  |  |
| Rewards Approved            | 0          | 2     | 1501         |  |  |  |  |  |  |
| Property Recovered          | 0          | 0     | \$2,308,805  |  |  |  |  |  |  |
| Narcotics recovered         | 0          | 1     | \$8,756,659  |  |  |  |  |  |  |
|                             |            | Total | \$11,045,464 |  |  |  |  |  |  |
|                             |            |       |              |  |  |  |  |  |  |
|                             |            |       |              |  |  |  |  |  |  |

Respectfully Submitted by **Patti Cote, Shaylyn Jackson Police Co-coordinator Crime Stoppers of Oxford** Oxford County O.P.P./Woodstock Police Service