# THE CONTENTS

# EAST ZORRA-TAVISTOCK POLICE SERVICES BOARD

### **Agenda**



for the Meeting to be held on Wednesday May 18, 2022 at the Innerkip Community Centre, Innerkip, Ontario, at 1:15 p.m.

- 1. Call to order
- 2. Approve Agenda
- 3. Disclosure of Pecuniary Interest
- 4. Confirm Minutes of Previous Meeting
- 5. Correspondence:
- 6. Delegations & Appointments:
- 7. Reports:
  - a. March 2022 Police Reports
  - b. April 2022 Police Reports
  - c. Verbal Reports from Meetings/Conferences/Seminars etc.
  - 8. Other Business:
  - 9. Adjourn





# EAST ZORRA - TAVISTOCK POLICE SERVICES BOARD

# MINUTES of the Meeting held

March 16, 2022



The Police Services Board met at the Innerkip Community Centre at 1:15 p.m. on Wednesday March 16, 2022.

Present: Robert Rudy

Liam McCreery Matthew Gillespie

Tony Hymers, Detachment Commander (Oxford OPP)

Will Jaques, Secretary

Regrets: N/A

Confirm Agenda Moved by: Liam McCreery

Seconded by: Matthew Gillespie

Resolved that the Board approves the agenda for the March 16, 2022 meeting, as printed and circulated.

**CARRIED** 

Pecuniary Interest None declared.

Confirm Minutes Moved by: Liam McCreery

Seconded by: Matthew Gillespie

Resolved that the Board approves the minutes of the January 19, 2022 meeting, as printed and circulated.

**CARRIED** 

#### **Correspondence**

- OAPSB Zone 4 October 6, 2021 Minutes
- OAPSB Zone 4 2021 Year-End Financial Statement
- OAPSB Zone 4 March 2, 2022 Minutes

Delegations & Appointments

N/A

#### **Reports**

#### **OPP Policing Reports**

- January 2022 Police Reports
- February 2022 Police Reports
  - Oxford OPP Detachment Commander Tony Hymers presented the January and February, 2022, policing reports to the Board.
- Verbal Reports from Meetings/Conferences/Seminars etc.
  - o N/A

#### **Other Business**

OAPSB Spring Conference

Moved by: Matthew Gillespie Seconded by: Liam McCreery

Resolved that Board members be approved to attend the OAPSB Spring Conference to be held May 26-27, 2022, in

Toronto.

**CARRIED** 

Adjourn

Moved by: Liam McCreery Seconded by: Matthew Gillespie

Resolved that the Board does now adjourn at 1:45 p.m.

**CARRIED** 

Will Jagues. Secretary	Robert Rudy, Chairperson



# **Oxford County**



# **East Zorra-Tavistock**

# **Police Services Board Report**





## Police Services Board Report for East Zorra-Tavistock 2022/Mar

Public Complaints						
Policy	0					
Service	0					
Conduct	0					

Date information collected from Professional Standards Bureau Commander Reports: 2022-04-11 Data Source

Ontario Provincial Police, Professional Standards Bureau Commander Reports

- Includes all public policy, service and conduct complaints submitted to the Office of the Independent Police Review Director (OIPRD)

#### Secondary Employment

Daily Activity Reporting Patrol Hours					
Total Hours	2022/Mar				
Number of Cruiser Patrol Hours	263.75				
Number of Motorcycle Patrol Hours	0.00				
Number of Marine Patrol Hours	0.00				
Number of ATV Patrol Hours	0.00				
Number of Snowmobile Patrol Hours	0.00				
Number of Bicycle Patrol Hours	0.00				
Number of Foot Patrol Hours	8.50				
Number of School Patrol Hours	0.00				

Data source (Daily Activity Reporting System) date: 2022/04/08

Staffing Updates	
Transfers:	One officer transferred out

Detachment Initiatives						
Number of Targeted Media Releases:	Mar 9 - Half Load Enforcement in Oxford County / Mar 22 - Pickup Truck Stolen					

Detachment: 6S - OXFORD Location code(s): 6S00 - OXFORD

Area code(s): 6204 - East Zorra Tavistock (old association)

#### Police Services Board Report for 'East Zorra-Tavistock' Motor Vehicle Collisions Records Management System

March 2022

Incidents		te March	\$ 6					
	2021	2022	% Change	2021	2022	% Change	Incidents 7 4 9	
atal	0	0	N/C	0	0	N/C	nci.	
Personal Injury	2	0	-100.0%	2	2	0.0%		
Property Damage	0	7	N/C	6	20	233.3%	0	Fatal Personal Property
Total	2	7	250.0%	8	22	175.0%		Injury Damage

Data contained within this report is dynamic in nature and numbers will change over time as the Ontario Provincial Police continue to investigate and solve crime.

Data Utilized

Niche RMS All Offence Level Business Intelligence Cube

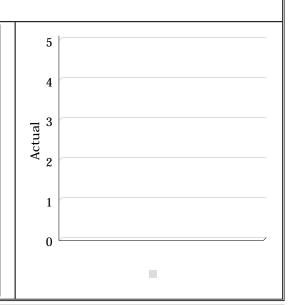
Detachment: 6S - OXFORD
Area: East Zorra-Tavistock

Data source date: 2022/04/11

#### Police Services Board Report for East Zorra-Tavistock Records Management System March - 2022

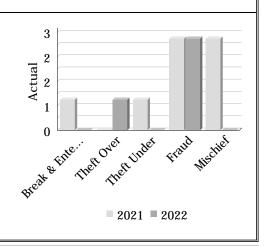
Vio	ont	Crime
V10	lent	crime

Actual		Marc	h	Year to Date - March			
	2021	2022	%	2021	2022	%	
			Change			Change	
Murder	0	0		0	0		
Other Offences Causing Death	0	0		0	0		
Attempted Murder	0	0		0	0		
Sexual Assault	0	0	-	1	0	-100.0%	
Assault	0	0	-	8	4	-50.0%	
Abduction	0	0		0	0		
Robbery	0	0		0	0		
Other Crimes Against a Person	0	0		0	1		
Total	0	0		9	5	-44.4%	




#### **Property Crime**

Actual		Marc	ch	Year to Date - March			
	2021 2022 %		%	2021	2022	%	
			Change			Change	
Arson	0	0		0	0		
Break & Enter	1	0	-100.0%	3	2	-33.3%	
Theft Over	0	1		1	1	0.0%	
Theft Under	1	0	-100.0%	5	5	0.0%	
Have Stolen Goods	0	0		0	0		
Fraud	3	3	0.0%	9	6	-33.3%	
Mischief	3	0	-100.0%	6	3	-50.0%	
Total	8	4	-50.0%	24	17	-29.2%	



#### Drug Crime

Actual		Marc	h	Year to Date - March			
	2021	2022	% Change	2021	2022	% Change	
Possession	0	0		1	0	-100.0%	
Trafficking	0	0		0	0		
Importation and Production	0	0		0	0		
Total	0	0		1	0	-100.0%	



Detachment: 6S - OXFORD Location code(s): 6S00 - OXFORD Area code(s): 6204 - East Zorra Tavistock

Data source date: 2022/04/02

#### Police Services Board Report for East Zorra-Tavistock Records Management System March - 2022

Clearance Rate							_		
Clearance Rate		Marc	h	Year to Date - March			500%		
	2021	2022	Difference	2021	2022	Difference	400%		
Violent Crime				100.0%	60.0%	-40.0%	300%		
Property Crime	0.0%	0.0%	0.0%	4.2%	0.0%	-4.2%	100%		
Drug Crime				100.0%			0%		
Total (Violent, Property & Drug)	0.0%	0.0%	0.0%	36.1%	13.6%	-22.5%			

Data contained within this report is dynamic in nature and numbers will change over time as the Ontario Provincial Police continue to investigate and solve crime.

Data Utilized

- Major Crimes
- Niche RMS All Offence Level Business Intelligence Cube

Detachment: 6S - OXFORD Location code(s): 6S00 - OXFORD Area code(s): 6204 - East Zorra Tavistock

Data source date: 2022/04/02

# OPP

## Page 9 Calls For Service (CFS) Billing Summary Report

## East Zorra Tavistock March - 2022

Billing Categories			2022		2021				
(Billing categories below do not match traditional crime groupings)	March	Year to Date	Time Standard	Year To Date Weighted Hours	March	Year to Date	Time Standard	Year To Date Weighted Hours	
Violent Criminal Code	0	5	16.1	80.5	1	10	16.1	161.0	
Property Crime Violations	5	18	6.5	117.0	8	24	6.5	156.0	
Other Criminal Code Violations (Excluding traffic)	0	0		0.0	1	5	7.7	38.5	
Drug Possession	0	0		0.0	0	1	7.0	7.0	
Statutes & Acts	10	14	3.4	47.6	4	9	3.4	30.6	
Operational	23	69	3.7	255.3	28	68	3.7	251.6	
Operational2	5	9	1.3	11.7	11	32	1.3	41.6	
Traffic	12	32	3.5	112.0	5	16	3.5	56.0	
Total	55	147		624.1	58	165		742.3	

#### **Note to Detachment Commanders:**

- The content of each report is to be shared by the Detachment Commander <u>only</u> with the municipality for which it was generated. The municipality may treat this as a public document and distribute it as they wish.
- All data is sourced from the Niche RMS application. Included are 'reported' occurrences (actuals and unfounded occurrences) for 'billable' occurrences ONLY. Data is refreshed on a weekly basis.
- The Traffic category includes motor vehicle collision (MVC) occurrences entered into Niche (UCR code 8521). MVCs are NOT sourced from the eCRS application for this report.
- Only the primary violation is counted within an occurrence.
- Time standards displayed are for the 2021 billing period.

#### **Note to Municipalities:**

- Data contained within this report is dynamic in nature and numbers will change over time as the Ontario Provincial Police continues to investigate and solve crime.
- This report is NOT to be used for crime trend analysis as not all occurrences are included.
- Data groupings within this report do not match traditional crime groupings seen in other public reports such as the OPP Police Services Board reports or Statistics Canada reporting.



Coordinator: O.P.P. Constable Patti Cote W.P.S. S/Pc Shaylyn Jackson

E-mail: oxfordcs@execulink.com

Web site: http://www.oxfordcrimestoppers.com

To: Board of Directors, Crime Stoppers of Oxford Inc.

Cc: Inspector Tony Hymers, Oxford OPP
Staff Sgt Jen Ormsby, Oxford OPP

A/Det/Sgt.Craig Murray, Woodstock PS

#### **Monthly Statistics for March, 2022**

- 23 Total Calls received this month.
- 8 Woodstock PS tips
- 13 OPP tips
- 2 Assigned/out to other Crime Stoppers programs or Agency
- 0 Not Assigned

#### STATS FOR OPP: TIPS RECEIVED PER ZONE

7 for Tillsonburg

0 for Ingersoll

3 for Zorra

1 for Norwich

1 for South-West Oxford

1 for East Zorra-Tavistock

0 for Blandford-Blenheim

#### **Meetings/Events Attended This Month**

Mar 8th - Monthly Meeting - via Zoom



#### **Awareness**

#### **Media Relations:**

• Patti and Shaylyn prepare media releases and social media posts for Woodstock City and Oxford OPP which are picked up by local media outlets

Fundraising: Jan, Laura and Patti continue to meet about the event at Oxford Hills

**Promotions:** 

#### **Upcoming Events**

April 12th – Monthly Meeting at 8:00 a.m. – via Zoom



Co-coordinator: OPP Cst. Patti Cote, WPS S/Pc Shaylyn Jackson

Chairperson: Mr. Glen Blair

#### **Statistics**

	This Month	YTD	SI (1991)
Tips Received	23	67	11179
Arrests	0	0	2037
WPS Arrests	0	0	n/a
OPP Arrests	0	0	n/a
Other Arrests (Immigration)	0	0	0
Web Tips	8	3341	1617 (2006)
In-House	7	13	1626(2004)
Call Centre	8	15	2387(2004)
E-Transfer	0	0	1351 (2004)
	Cases Cleared		1
	Cases Cleared	1	
Total Cleared	0	0	1,429
Total Charges Laid	0	0	2,778
WPS Charges	0	0	n/a
OPP Charges	0	0	n/a
Rewards Approved	0	0	1497
Property Recovered	0	0	\$2,308,805
Narcotics recovered	0	0	\$7,541,659
		Total	\$9,849,964

Respectfully Submitted by Patti Cote, Shaylyn Jackson **Police Co-coordinator Crime Stoppers of Oxford** Oxford County O.P.P./Woodstock Police Service



# **Oxford County**



# **East Zorra-Tavistock**

**Police Services Board Report** 





## Police Services Board Report for East Zorra-Tavistock $2022/\mathrm{Apr}$

Public Complaints							
Policy	0						
Service	0						
Conduct	0						

Date information collected from Professional Standards Bureau Commander Reports: 2022-05-10 Data Source

Ontario Provincial Police, Professional Standards Bureau Commander Reports

- Includes all public policy, service and conduct complaints submitted to the Office of the Independent Police Review Director (OIPRD)

Secondary Employment	

Staffing Updates	
Transfers:	One member transferred out

Detachment Initiatives									
Number of Targeted Media Releases:	Apr 14 - OPP Data Reveals the Least Likely to Buckle Up / May 4 - OPP Investigating Robbery / May 5 - UPDATE - OPP Investigating Robbery								
Crime and Traffic Campaigns/Initiatives:	OPP Seatbelt Campaign (Apr 15 - 18)								
Other:	Auxiliary Hours: 10 total								

Detachment: 6S - OXFORD Location code(s): 6S00 - OXFORD

Area code(s): 6204 - East Zorra Tavistock (old association)

#### Police Services Board Report for 'East Zorra-Tavistock' Motor Vehicle Collisions Records Management System

April 2022

Incidents		Арі	ril	Y	ear to Da	ate April	\$ 6	
	2021	2022	% Change	2021	2022	% Change	Incidents 7 9	
atal	0	0	N/C	0	0	N/C	io u	
Personal Injury	0	0	N/C	2	2	0.0%		
Property Damage	8	2	-75.0%	14	24	71.4%	0	Fatal Personal Property
Total	8	2	-75.0%	16	26	62.5%		Injury Damage

Data contained within this report is dynamic in nature and numbers will change over time as the Ontario Provincial Police continue to investigate and solve crime.

Data Utilized

Niche RMS All Offence Level Business Intelligence Cube

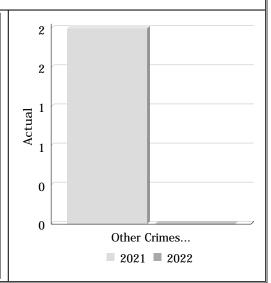
Detachment: 6S - OXFORD
Area: East Zorra-Tavistock

Data source date: 2022/05/10

#### Police Services Board Report for East Zorra-Tavistock Records Management System April - 2022

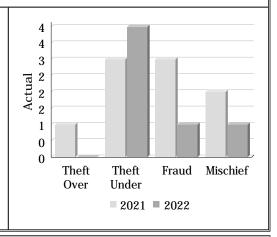
Violent	Crime

VIOLETT CHITIC										
Actual		Ap	ril	Year to Date - April						
			2021	2022	%					
			Change			Change				
Murder	0	0	1	0	0					
Other Offences Causing Death	0	0	-	0	0					
Attempted Murder	0	0	-	0	0					
Sexual Assault	0	0		1	0	-100.0%				
Assault	0	0		8	3	-62.5%				
Abduction	0	0		0	0					
Robbery	0	0	1	0	0					
Other Crimes Against a Person	2	0	-100.0%	2	1	-50.0%				
Total	2	0	-100.0%	11	4	-63.6%				




#### **Property Crime**

Actual		Apr	il	Year to Date - April			
	2021	2022	%	2021	2022	%	
			Change			Change	
Arson	0	0		0	0	-	
Break & Enter	0	0		3	2	-33.3%	
Theft Over	1	0	-100.0%	2	1	-50.0%	
Theft Under	3	4	33.3%	8	10	25.0%	
Have Stolen Goods	0	0		0	0		
Fraud	3	1	-66.7%	12	7	-41.7%	
Mischief	2	1	-50.0%	8	4	-50.0%	
Total	9	6	-33.3%	33	24	-27.3%	



#### Drug Crime

Actual		Apri	l	Year to Date - April				
	2021	2022	%	2021	2022	%		
			Change			Change		
Possession	0	0		1	0	-100.0%		
Trafficking	0	0		0	0			
Importation and Production	0	0		0	0			
Total	0	0		1	0	-100.0%		



#### Clearance Rate

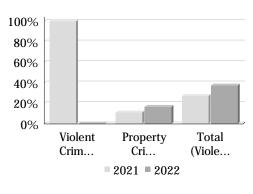
Detachment: 6S - OXFORD Location code(s): 6S00 - OXFORD Area code(s): 6204 - East Zorra Tavistock

Data source date:

2022/05/07

#### Police Services Board Report for East Zorra-Tavistock Records Management System April - 2022

Clearance Rate		April		Yea	r to Date	100%		
	2021	2022	Difference	2021	2022	Difference	80%	
Violent Crime	100.0%			100.0%	50.0%	-50.0%	60% 40%	
Property Crime	11.1%	16.7%	5.6%	6.1%	4.2%	-1.9%	20%	
Drug Crime				100.0%			0%	Viole
Total (Violent, Property & Drug)	27.3%	37.5%	10.2%	34.0%	16.7%	-17.4%		Crim



Data contained within this report is dynamic in nature and numbers will change over time as the Ontario Provincial Police continue to investigate and solve crime.

Data Utilized

- Major Crimes
- Niche RMS All Offence Level Business Intelligence Cube

Detachment: 6S - OXFORD Location code(s): 6S00 - OXFORD Area code(s): 6204 - East Zorra Tavistock Data source date:

Data source date:

2022/05/07

Report Generated on:
10-May-22 11:20:02 AM
PP-CSC-Operational Planning-4300

# OPP.

## Page 18 Calls For Service (CFS) Billing Summary Report

#### East Zorra Tavistock April - 2022

Billing Categories	2022						2021				
(Billing categories below do not match traditional crime groupings)	April	Year to Date	Time Standard	Year To Date Weighted Hours		April	Year to Date	Time Standard	Year To Date Weighted Hours		
Violent Criminal Code	0	4	16.1	64.4		2	12	16.1	193.2		
Property Crime Violations	7	25	6.5	162.5		9	33	6.5	214.5		
Other Criminal Code Violations (Excluding traffic)	2	2	7.7	15.4		1	6	7.7	46.2		
Drug Possession	0	0		0.0		0	1	7.0	7.0		
Statutes & Acts	1	15	3.4	51.0		4	13	3.4	44.2		
Operational	31	100	3.7	370.0		32	100	3.7	370.0		
Operational2	6	15	1.3	19.5		8	40	1.3	52.0		
Traffic	2	34	3.5	119.0		8	24	3.5	84.0		
Total	49	195		801.8		64	229		1,011.1		

#### **Note to Detachment Commanders:**

- The content of each report is to be shared by the Detachment Commander <u>only</u> with the municipality for which it was generated. The municipality may treat this as a public document and distribute it as they wish.
- All data is sourced from the Niche RMS application. Included are 'reported' occurrences (actuals and unfounded occurrences) for 'billable' occurrences ONLY. Data is refreshed on a weekly basis.
- The Traffic category includes motor vehicle collision (MVC) occurrences entered into Niche (UCR code 8521). MVCs are NOT sourced from the eCRS application for this report.
- Only the primary violation is counted within an occurrence.
- Time standards displayed are for the 2021 billing period.

#### **Note to Municipalities:**

- Data contained within this report is dynamic in nature and numbers will change over time as the Ontario Provincial Police continues to investigate and solve crime.
- This report is NOT to be used for crime trend analysis as not all occurrences are included.
- Data groupings within this report do not match traditional crime groupings seen in other public reports such as the OPP Police Services Board reports or Statistics Canada reporting.



Coordinator: O.P.P. Constable Patti Cote W.P.S. S/Pc Shaylyn Jackson

E-mail: oxfordcs@execulink.com

Web site: http: www.oxfordcrimestoppers.com

To: Board of Directors, Crime Stoppers of Oxford Inc.

Cc: Inspector Tony Hymers, Oxford OPP Staff Sgt Jen Ormsby, Oxford OPP A/Det/Sgt.Craig Murray, Woodstock PS

#### **Monthly Statistics for April, 2022**

- 24 Total Calls received this month.
- 15 Woodstock PS tips
- 6 OPP tips
- 1 Assigned/out to other Crime Stoppers programs or Agency
- 2 Not Assigned

#### STATS FOR OPP: TIPS RECEIVED PER ZONE

3 for Tillsonburg

0 for Ingersoll

0 for Zorra

2 for Norwich

1 for South-West Oxford

0 for East Zorra-Tavistock

0 for Blandford-Blenheim

#### **Meetings/Events Attended This Month**

Apr 12th – Monthly Meeting – via Zoom April 28<sup>th</sup> – Spring Zone Meeting



#### **Awareness**

#### **Media Relations:**

• Patti and Shaylyn prepare media releases and social media posts for Woodstock City and Oxford OPP which are picked up by local media outlets

**Fundraising:** Jan, Laura and Patti continue to meet about the event at Oxford Hills

#### **Promotions:**

#### **Upcoming Events**

May 10th – Monthly Meeting at 8:00 a.m. – via Zoom

June 16th – Golf Tournament at Ingersoll Golf and Country Club

Oct 23<sup>rd</sup> – Artist Show at Oxford Hills Golf



Co-coordinator: OPP Cst. Patti Cote, WPS S/Pc Shaylyn Jackson

Chairperson: Mr. Glen Blair

#### **Statistics**

	This Month	YTD	SI (1991)
Tips Received	24	91	11203
Arrests	0	0	2037
WPS Arrests	0	0	n/a
OPP Arrests	0	0	n/a
Other Arrests (Immigration)	0	0	0
Web Tips	15	56	1632(2006)
In-House	4	17	1630(2004)
Call Centre	1	16	2388(2004)
E-Transfer	1	1	1352 (2004)
	Cases Cleared	T	
	Cases Cleared		
Total Cleared	0	0	1,429
Total Charges Laid	0	0	2,778
WPS Charges	0	0	n/a
OPP Charges	0	0	n/a
Rewards Approved	0	0	1497
Property Recovered	0	0	\$2,308,805
Narcotics recovered	0	0	\$7,541,659
		Total	\$9,849,964

Respectfully Submitted by **Patti Cote, Shaylyn Jackson Police Co-coordinator**