

# EAST ZORRA-TAVISTOCK **POLICE SERVICES BOARD**

# **Agenda**



for the Meeting to be held on Wednesday January 19, 2022 at the Innerkip Community Centre, Innerkip, Ontario, at 1:15 p.m.

**PLEASE NOTE:** As Social Distancing must be maintained, should you wish to attend the meeting, please contact secretary Will Jaques via email (wjaques@ezt.ca) or telephone (519-462-2697 ext.7825) in advance to confirm your attendance can be accommodated. Mandatory face coverings shall be in place.

- 1. Call to order – PSB Secretary Will Jaques
- 2. Appoint 2022 Chair and Vice-Chair
- 3. Approve Agenda
- 4. Disclosure of Pecuniary Interest
- 5. Confirm Minutes of Previous Meeting
- 6. Correspondence:
- 7. Delegations & Appointments:
- 8. Reports:
  - a. November 2021 Police Reports
  - b. December 2021 Police Reports
  - c. Verbal Reports from Meetings/Conferences/Seminars etc.
  - 9. Other Business:
    - a. OAPSB Membership 2022
    - b. OAPSB Zone #4 Membership 2022
    - c. OAPSB Zone #4 Meeting attendance
  - 10. Adjourn



# EAST ZORRA - TAVISTOCK POLICE SERVICES BOARD

# MINUTES of the Meeting held







The Police Services Board met at the Innerkip Community Centre at 10:00 a.m. on Thursday November 25, 2021.

Present: Robert Rudy

Matthew Gillespie Liam McCreery

Tony Hymers, Detachment Commander (Oxford OPP)

Will Jaques, Secretary

Regrets: N/A

Confirm Agenda Moved by: Liam McCreery

Seconded by: Matthew Gillespie

Resolved that the Board approves the agenda for the November 17, 2021 meeting, as printed and circulated.

**CARRIED** 

Pecuniary Interest None declared.

Confirm Minutes Moved by: Liam McCreery

Seconded by: Matthew Gillespie

Resolved that the Board approves the minutes of the September 15, 2021 meeting, as printed and circulated.

**CARRIED** 

### **Correspondence**

OAPSB Zone 4 - October 6, 2021 Meeting

Delegations & Appointments

N/A

## **Reports**

**OPP Policing Reports** 

- September 2021 Police Reports
- October 2021 Police Reports
  - Oxford OPP Detachment Commander Tony Hymers presented the September and October, 2021, police reports to the Board.

## **Other Business**

N/A

Adjourn

Moved by: Liam McCreery

Seconded by: Matthew Gillespie

Resolved that the Board does now adjourn at 10:34 a.m.

**CARRIED** 

Will Jaques, Secretary	Robert Rudy, Chairperson



# **Oxford County**



# **East Zorra-Tavistock**

# **Police Services Board Report**





# Police Services Board Report for East Zorra-Tavistock 2021/Nov

Public Complaints						
Policy	0					
Service	0					
Conduct	0					

Date information collected from Professional Standards Bureau Commander Reports: 2021-12-09 Data Source

Ontario Provincial Police, Professional Standards Bureau Commander Reports

- Includes all public policy, service and conduct complaints submitted to the Office of the Independent Police Review Director (OIPRD)

## **Secondary Employment**

Daily Activity Reporting Patrol Hours					
Total Hours	2021/Nov				
Number of Cruiser Patrol Hours	274.00				
Number of Motorcycle Patrol Hours	0.00				
Number of Marine Patrol Hours	0.00				
Number of ATV Patrol Hours	12.00				
Number of Snowmobile Patrol Hours	0.00				
Number of Bicycle Patrol Hours	0.00				
Number of Foot Patrol Hours	7.25				
Number of School Patrol Hours	1.50				

Data source (Daily Activity Reporting System) date: 2021/12/06

Staffing Updates	
Transfers:	One new officer arrived.

Detachment Initiatives							
Number of Targeted Media Releases:	Nov 4 - OPP Not Soliciting Funds for Community Bear Program / Nov 8 - OPP Canines Strike a Pose for a 'Pawsome' Cause						
Crime and Traffic Campaigns/Initiatives:	Festive RIDE (Nov 18 - Jan 2)						
Other:	Community Services: Nov 30 - Operation Zero						

Detachment: 6S - OXFORD Location code(s): 6S00 - OXFORD

Area code(s): 6204 - East Zorra Tavistock (old association)

### Police Services Board Report for 'East Zorra-Tavistock' Motor Vehicle Collisions Records Management System

November 2021

Incidents		Nover	nber	Year	to Date	November	\$ 6	
	2020	2021	% Change	2020	2021	% Change	Incidents 7 4 9	
atal	0	0	N/C	1	1	0.0%	nci	
Personal Injury	4	0	-100.0%	13	5	-61.5%		
Property Damage	8	6	-25.0%	50	44	-12.0%	0	Fatal Personal Property
Total	12	6	-50.0%	64	50	-21.9%		Injury Damage

Data contained within this report is dynamic in nature and numbers will change over time as the Ontario Provincial Police continue to investigate and solve crime.

Data Utilized

Niche RMS All Offence Level Business Intelligence Cube

Detachment: 6S - OXFORD
Area: East Zorra-Tavistock

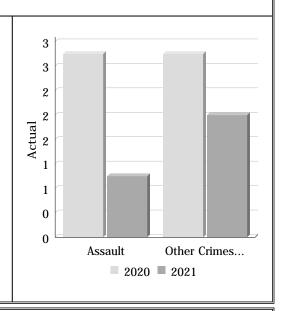
Data source date: 2021/12/08

# Police Services Board Report for East Zorra-Tavistock

Records Management System November - 2021

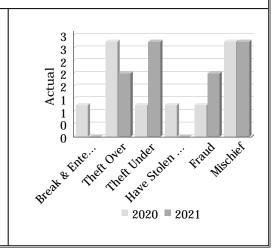
### Violent Crime

violent Crime								
Actual		Noven	ıber	Year to Date - November				
	2020	2021	% Change	2020	2021	% Change		
Murder	0	0		0	0			
Other Offences Causing Death	0	0	-	0	0	-		
Attempted Murder	0	0		0	0	-		
Sexual Assault	0	0		5	1	-80.0%		
Assault	3	1	-66.7%	16	16	0.0%		
Abduction	0	0		0	0			
Robbery	0	0		0	0			
Other Crimes Against a Person	3	2	-33.3%	6	5	-16.7%		
Total	6	3	-50.0%	27	22	-18.5%		



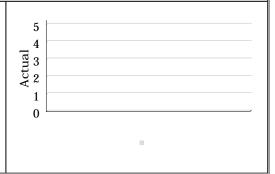
### **Property Crime**

Actual	November			Year to Date - November			
	2020	2021	% Change	2020	2021	% Change	
Arson	0	0		0	0		
Break & Enter	1	0	-100.0%	14	11	-21.4%	
Theft Over	3	2	-33.3%	19	9	-52.6%	
Theft Under	1	3	200.0%	38	23	-39.5%	
Have Stolen Goods	1	0	-100.0%	2	2	0.0%	
Fraud	1	2	100.0%	18	25	38.9%	
Mischief	3	3	0.0%	17	22	29.4%	
Total	10	10	0.0%	108	92	-14.8%	



## Drug Crime

Actual	November			Year to Date - November			
	2020	2021	% Change	2020	2021	% Change	
Possession	0	0		0	1		
Trafficking	0	0		0	0		
Importation and Production	0	0		0	0		
Total	0	0		0	1		



Detachment: 6S - OXFORD Location code(s): 6S00 - OXFORD Area code(s): 6204 - East Zorra Tavistock

Data source date: 2021/12/04

### Police Services Board Report for East Zorra-Tavistock Records Management System November - 2021

Clearance Rate													
Clearance Rate	November			Clearance Rate November Year to Date -			Year to Date - November			100%		1	
	2020	2021	Difference	2020	2021	Difference	80%						
Violent Crime	66.7%	100.0%	33.3%	70.4%	90.9%	20.5%	60%		$\vdash$				
Property Crime	50.0%	20.0%	-30.0%	16.7%	9.8%	-6.9%	20%						
Drug Crime					100.0%		0%	Violent Crim	Property Cri	Total (Viole			
Total (Violent, Property & Drug)	56.2%	38.5%	-17.8%	27.4%	32.0%	4.6%		CHIII	□ 2020 ■ 2021	`			

Data contained within this report is dynamic in nature and numbers will change over time as the Ontario Provincial Police continue to investigate and solve crime.

Data Utilized

- Major Crimes
- Niche RMS All Offence Level Business Intelligence Cube

Detachment: 6S - OXFORD Location code(s): 6S00 - OXFORD Area code(s): 6204 - East Zorra Tavistock

Data source date: 2021/12/04

# East Zorra-Tavistock Police Services Board Report November 2021

<b>Provincial Offence Notices</b>								
Charge	Monthly PON	PON Year to Date						
Speeding	219	936						
Roads with more than one speeding violation								
Oxford Rd 4 (2), Loveys St (5), Oxford Rd 33 (27), Perth-Oxford Rd (5), Oxford Rd 8 (20), William St (5), Highway 2 (44), 16th Ln (35), Woodstock St (2), Highway 59 (48), Oxford Rd 5 (9), Oxford Rd 17 (7), Hope St (8)								
Notes:								
Percentage of people charged from outside area:	90%							
Non Speeding Violations	Non Speeding Violations							
<b>Moving Violations</b> (Fail to Stop, Disobey Sign, Fail to Yield, Improper Turn, etc)	6	41						
Non-moving Violations (Licence plate, Insurance, Valtag, etc)	9	40						
Distracted Driving (Drive Handheld Device, Careless Driving, etc)	1	7						
Other Provincial Offence Statutes (Trespass, Liquor, Cannabis, etc)	1	9						
CMV (Half load, etc)	20	37						
Seatbelt	3	31						
Notes:								
Bylaw								
Parking	0	11						
Other (Noise, other)	0	2						
Totals	259	1114						

# OPP.

# Page 10 Calls For Service (CFS) Billing Summary Report

### East Zorra Tavistock November - 2021

Billing Categories			2021		2020				
(Billing categories below do not match traditional crime groupings)	November	Year to Date	Time Standard	Year To Date Weighted Hours	November	Year to Date	Time Standard	Year To Date Weighted Hours	
Violent Criminal Code	3	24	16.0	384.0	6	31	16.0	496.0	
Property Crime Violations	10	92	6.5	598.0	10	104	6.5	676.0	
Other Criminal Code Violations (Excluding traffic)	1	20	7.8	156.0	0	16	7.8	124.8	
Drug Possession	0	1	6.5	6.5	0	3	6.5	19.5	
Statutes & Acts	3	52	3.4	176.8	6	43	3.4	146.2	
Operational	28	371	3.6	1,335.6	34	425	3.6	1,530.0	
Operational2	15	106	1.3	137.8	6	96	1.3	124.8	
Traffic	8	69	3.4	234.6	17	94	3.4	319.6	
Total	68	735		3,029.3	79	812		3,436.9	

#### **Note to Detachment Commanders:**

- The content of each report is to be shared by the Detachment Commander <u>only</u> with the municipality for which it was generated. The municipality may treat this as a public document and distribute it as they wish.
- All data is sourced from the Niche RMS application. Included are 'reported' occurrences (actuals and unfounded occurrences) for 'billable' occurrences ONLY. Data is refreshed on a weekly basis.
- The Traffic category includes motor vehicle collision (MVC) occurrences entered into Niche (UCR code 8521). MVCs are NOT sourced from the eCRS application for this report.
- Only the primary violation is counted within an occurrence.
- Time standards displayed are for the 2021 billing period.

#### **Note to Municipalities:**

- Data contained within this report is dynamic in nature and numbers will change over time as the Ontario Provincial Police continues to investigate and solve crime.
- This report is NOT to be used for crime trend analysis as not all occurrences are included.
- Data groupings within this report do not match traditional crime groupings seen in other public reports such as the OPP Police Services Board reports or Statistics Canada reporting.



Coordinator: O.P.P. Constable Patti Cote W.P.S. S/Pc Shaylyn Jackson

E-mail: oxfordcs@execulink.com

Web site: http: www.oxfordcrimestoppers.com

To: Board of Directors, Crime Stoppers of Oxford Inc.

Cc: Inspector Tony Hymers, Oxford OPP Staff Sgt Jen Ormsby, Oxford OPP A/Det/Sgt.Craig Murray, Woodstock PS

## Monthly Statistics for November, 2021

- 23 Total Calls received this month.
- 12 Woodstock PS tips
- 11 OPP tips
- 0 Assigned/out to other Crime Stoppers programs or Agency
- 0 Not Assigned

### STATS FOR OPP: TIPS RECEIVED PER ZONE

- 4 for Tillsonburg
- 2 for Ingersoll
- 0 for Zorra
- 4 for Norwich
- 1 for South-West Oxford
- 0 for East Zorra-Tavistock
- 0 for Blandford-Blenheim

# **Meetings/Events Attended This Month**

November 9th – Monthly Meeting – via Zoom



## **Awareness**

### **Media Relations:**

• Crime of the Week submissions sent to the local media outlets including print and television as well as social media which include our website

**Fundraising:** none at this time

**Promotions:** Christmas Parade events

# **Upcoming Events**

Dec 7th – Ontario Award Presentation at 11:30 a.m. in Ingersoll

Dec 14th - Monthly Meeting at 8:00 a.m.

Dec 14th - SW Zone Meeting at 2:00 p.m.



Co-coordinator: OPP Cst. Patti Cote, WPS S/Pc Shaylyn Jackson

Chairperson: Mr. Glen Blair

# **Statistics**

	This Month	YTD	SI (1991)		
Tips Received	23	323	11112		
Arrests	0	16	2037		
WPS Arrests	0	2	n/a		
OPP Arrests	0	14	n/a		
Other Arrests (Immigration)	0	0	0		
Web Tips	15	99	1576 (2006)		
In-House	3	40	1613(2004)		
Call Centre	6	117	2372(2004)		
E-Transfer	0	0	1351 (2004)		
	Cases Cleared				
Total Cleared	1	9	1,429		
Total Charges Laid	1	33	2,778		
WPS Charges	0	15	n/a		
OPP Charges	1	18	n/a		
Rewards Approved	1	9	1497		
Property Recovered	0	4000	\$2,308,805		
Narcotics recovered	500	31,000	\$7,541,659		
		Total	\$9,849,964		

Respectfully Submitted by Patti Cote, Shaylyn Jackson **Police Co-coordinator Crime Stoppers of Oxford** Oxford County O.P.P./Woodstock Police Service



# **Oxford County**



# **East Zorra-Tavistock**

# **Police Services Board Report**





# Police Services Board Report for East Zorra-Tavistock 2021/Dec

Public Complaints							
Policy	0						
Service	0						
Conduct	0						

Date information collected from Professional Standards Bureau Commander Reports: 2022-01-12 Data Source

Ontario Provincial Police, Professional Standards Bureau Commander Reports

- Includes all public policy, service and conduct complaints submitted to the Office of the Independent Police Review Director (OIPRD)

## **Secondary Employment**

Daily Activity Reporting Patrol Hours					
Total Hours	2021/Dec				
Number of Cruiser Patrol Hours	300.50				
Number of Motorcycle Patrol Hours	0.00				
Number of Marine Patrol Hours	0.00				
Number of ATV Patrol Hours	0.00				
Number of Snowmobile Patrol Hours	0.00				
Number of Bicycle Patrol Hours	0.00				
Number of Foot Patrol Hours	9.50				
Number of School Patrol Hours	0.00				

Data source (Daily Activity Reporting System) date: 2022/01/07

Staffing Updates	
Transfers:	One member transferred out

Detachment Initiatives					
Crime and Traffic Campaigns/Initiatives:	Festive RIDE (Nov 18 - Jan 2)				
Other:	Auxiliary Hours: 19 total				

Detachment: 6S - OXFORD Location code(s): 6S00 - OXFORD

Area code(s): 6204 - East Zorra Tavistock (old association)

### Police Services Board Report for 'East Zorra-Tavistock' Motor Vehicle Collisions Records Management System

December 2021

Incidents	<u> </u>	12 y 10					
	2021	2022	% Change	2021	2022	% Change	ncidents 8 8 8 10 10 10 10 10 10 10 10 10 10 10 10 10
atal	0	0	N/C	1	1	0.0%	. <u></u> 4
Personal Injury	2	2	0.0%	15	7	-53.3%	
Property Damage	12	6	-50.0%	62	51	-17.7%	Fatal Personal Property
Total	14	8	-42.9%	78	59	-24.4%	

Data contained within this report is dynamic in nature and numbers will change over time as the Ontario Provincial Police continue to investigate and solve crime.

Data Utilized

Niche RMS All Offence Level Business Intelligence Cube

Detachment: 6S - OXFORD
Area: East Zorra-Tavistock

Data source date: 2022/01/12

### Police Services Board Report for Eazt Zorra-Tavistock Records Management System December - 2021

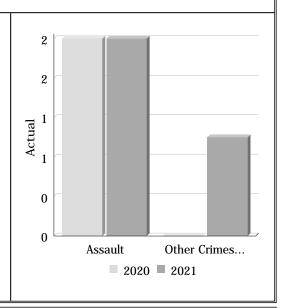
25

-13.8%

Violent Crime	Violent Crime										
Actual	December			Year to Date - December							
	2020	2021	% Change	2020	2021	% Change					
Murder	0	0		0	0						
Other Offences Causing Death	0	0		0	0						
Attempted Murder	0	0		0	0						
Sexual Assault	0	0		5	1	-80.0%					
Assault	2	2	0.0%	18	18	0.0%					
Abduction	0	0		0	0						
Robbery	0	0		0	0						
Other Crimes Against a Person	0	1		6	6	0.0%					

2

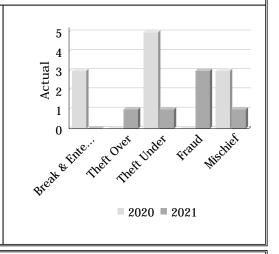
3 50.0%



## **Property Crime**


Total

Actual	December			Year to Date - December			
	2020	2021	% Change	2020	2021	% Change	
Arson	0	0		0	0		
Break & Enter	3	0	-100.0%	17	12	-29.4%	
Theft Over	0	1		19	11	-42.1%	
Theft Under	5	1	-80.0%	43	26	-39.5%	
Have Stolen Goods	0	0		2	2	0.0%	
Fraud	0	3		18	29	61.1%	
Mischief	3	1	-66.7%	20	23	15.0%	
Total	11	6	-45.5%	119	103	-13.4%	



### Drug Crime

Actual		Decem	ber		ear to I Decem	
	2020	2021	% Change	2020	2021	% Change
Possession	0	0		0	1	
Trafficking	0	0		0	0	
Importation and Production	0	0		0	0	
Total	0	0		0	1	



Detachment: 6S - OXFORD Location code(s): 6S00 - OXFORD Area code(s): 6204 - East Zorra Tavistock

Data source date: 2022/01/08

### Police Services Board Report for Eazt Zorra-Tavistock Records Management System December - 2021

Clearance Rate							_			
Clearance Rate	December			Year to Date - December			70%			
	2020	2021	Difference	2020	2021	Difference	60% 50%			
Violent Crime	50.0%	66.7%	16.7%	69.0%	88.0%	19.0%	40% 30%		-	
Property Crime	0.0%	0.0%	0.0%	16.0%	9.7%	-6.3%	20%			
Drug Crime					100.0%		10% 0%	W-l	Corion	Takal (Wala
Total (Violent, Property & Drug)	7.7%	30.0%	22.3%	26.4%	31.4%	5.1%		violent	Crim 2020	Total (Viole  2021

Data contained within this report is dynamic in nature and numbers will change over time as the Ontario Provincial Police continue to investigate and solve crime.

Data Utilized

- Major Crimes
- Niche RMS All Offence Level Business Intelligence Cube

Detachment: 6S - OXFORD Location code(s): 6S00 - OXFORD Area code(s): 6204 - East Zorra Tavistock

Data source date: 2022/01/08

# East Zorra-Tavistock Police Services Board Report December 2021

<b>Provincial Offence Notices</b>									
Charge	Monthly PON	PON Year to Date							
Speeding	197	1133							
Roads with more than one speeding violation									
Oxford Road 17 (5), 16th Line (15), Oxford Road 8 (31), Oxford Road 4 (6), Woodstock St (3), William Street (5), Highway 59 (42), Perth-Oxford (4), Oxford 33 (36), Loveys Street (7), Highway 2 (17), Oxford road 5 (17), Hope Street (8)									
Notes:									
Percentage of people charged from outside area:	87%								
Non Speeding Violations									
Moving Violations (Fail to Stop, Disobey Sign, Fail to Yield, Improper Turn, etc)	2	43							
Non-moving Violations (Licence plate, Insurance, Valtag, etc)	2	42							
Distracted Driving (Drive Handheld Device, Careless Driving, etc)	2	9							
Other Provincial Offence Statutes (Trespass, Liquor, Cannabis, etc)	0	9							
CMV (Half load, etc)	0	37							
Seatbelt	7	38							
Notes:									
Bylaw									
Parking	0	11							
Other (Noise, other)	0	2							
Totals	210	1324							

# OPP

# Page 20 Calls For Service (CFS) Billing Summary Report

#### East Zorra Tavistock December - 2021

Billing Categories			2021		2020				
(Billing categories below do not match traditional crime groupings)	December	Year to Date	Time Standard	Year To Date Weighted Hours	December	Year to Date	Time Standard	Year To Date Weighted Hours	
Violent Criminal Code	3	27	16.1	434.7	3	34	16.1	547.4	
Property Crime Violations	7	104	6.5	676.0	10	114	6.5	741.0	
Other Criminal Code Violations (Excluding traffic)	0	20	7.7	154.0	1	17	7.7	130.9	
Drug Possession	0	1	7.0	7.0	0	3	7.0	21.0	
Statutes & Acts	2	54	3.4	183.6	4	47	3.4	159.8	
Operational	24	400	3.7	1,480.0	23	448	3.7	1,657.6	
Operational2	3	109	1.3	141.7	12	108	1.3	140.4	
Traffic	10	80	3.5	280.0	18	112	3.5	392.0	
Total	49	795		3,357.0	71	883		3,790.1	

#### **Note to Detachment Commanders:**

- The content of each report is to be shared by the Detachment Commander <u>only</u> with the municipality for which it was generated. The municipality may treat this as a public document and distribute it as they wish.
- All data is sourced from the Niche RMS application. Included are 'reported' occurrences (actuals and unfounded occurrences) for 'billable' occurrences ONLY. Data is refreshed on a weekly basis.
- The Traffic category includes motor vehicle collision (MVC) occurrences entered into Niche (UCR code 8521). MVCs are NOT sourced from the eCRS application for this report.
- Only the primary violation is counted within an occurrence.
- Time standards displayed are for the 2021 billing period.

#### **Note to Municipalities:**

- Data contained within this report is dynamic in nature and numbers will change over time as the Ontario Provincial Police continues to investigate and solve crime.
- This report is NOT to be used for crime trend analysis as not all occurrences are included.
- Data groupings within this report do not match traditional crime groupings seen in other public reports such as the OPP Police Services Board reports or Statistics Canada reporting.



Coordinator: O.P.P. Constable Patti Cote W.P.S. S/Pc Shaylyn Jackson

E-mail: oxfordcs@execulink.com

Web site: http: www.oxfordcrimestoppers.com

To: Board of Directors, Crime Stoppers of Oxford Inc.

Cc: Inspector Tony Hymers, Oxford OPP Staff Sgt Jen Ormsby, Oxford OPP A/Det/Sgt.Craig Murray, Woodstock PS

# **Monthly Statistics for December, 2021**

- 38 Total Calls received this month.
- 22 Woodstock PS tips
- 14 OPP tips
- 2 Assigned/out to other Crime Stoppers programs or Agency
- 0 Not Assigned

### STATS FOR OPP: TIPS RECEIVED PER ZONE

- 9 for Tillsonburg
- 4 for Ingersoll
- 0 for Zorra
- 1 for Norwich
- 0 for South-West Oxford
- 0 for East Zorra-Tavistock
- 0 for Blandford-Blenheim

# **Meetings/Events Attended This Month**

December 14th - Monthly Meeting - via Zoom

December 14th - Co-ordinators Meeting - via Zoom



### **Awareness**

### **Media Relations:**

• Crime of the Week submissions sent to the local media outlets including print and television as well as social media which include our website

**Fundraising:** none at this time

**Promotions:** Christmas Parade events

# **Upcoming Events**

 ${\bf January\ is\ Crime\ Stoppers\ awareness\ month-theme\ is\ \#StopHumanTrafficking}$ 

Jan 11th - Monthly Meeting at 8:00 a.m.



Co-coordinator: OPP Cst. Patti Cote, WPS S/Pc Shaylyn Jackson

Chairperson: Mr. Glen Blair

# **Statistics**

	This Month	YTD	SI (1991)	
Tips Received	23	323	11112	
Arrests	0	16	2037	
WPS Arrests	0	2	n/a	
OPP Arrests	0	14	n/a	
Other Arrests (Immigration)	0	0	0	
Web Tips	15	99	1576 (2006)	
In-House	3	40	1613(2004)	
Call Centre	6	117	2372(2004)	
E-Transfer	0	0	1351 (2004)	
Cases Cleared				
Cases Cleared				
Total Cleared	1	9	1,429	
Total Charges Laid	1	33	2,778	
WPS Charges	0	15	n/a	
OPP Charges	1	18	n/a	
Rewards Approved	1	9	1497	
Property Recovered	0	4000	\$2,308,805	
Narcotics recovered	500	31,000	\$7,541,659	
		Total	\$9,849,964	

Respectfully Submitted by Patti Cote, Shaylyn Jackson **Police Co-coordinator Crime Stoppers of Oxford** Oxford County O.P.P./Woodstock Police Service

## **Will Jaques**

**Subject:** Renew your OAPSB Membership Today!

From: Holly Doty <oapsb@oapsb.ca>
Sent: December 13, 2021 4:42 PM
To: Holly Doty <oapsb@oapsb.ca>

Subject: Renew your OAPSB Membership Today!

CAUTION: This email originated from outside your organization. Exercise caution when opening attachments or on clicking links from unknown senders.





# **OAPSB Membership Renewal**

A reminder that membership registration for 2022 is now open and the OAPSB Board of Directors approved a 0% fee increase from 2021 - 2022.

Renew your OAPSB membership today!



# **CHECK OUT MORE RESOURCES**

Please click OAPSB News to see recent news updates and Job Postings.

Please click on Chief Memos to see an updated list of all Chief Memos for the year.

# The Leading Voice of Police Governance in Ontario

Ontario Association of Police Services Boards 180 Simcoe St., Suite 2 London, ON N6B 1H9

Unsubscribe